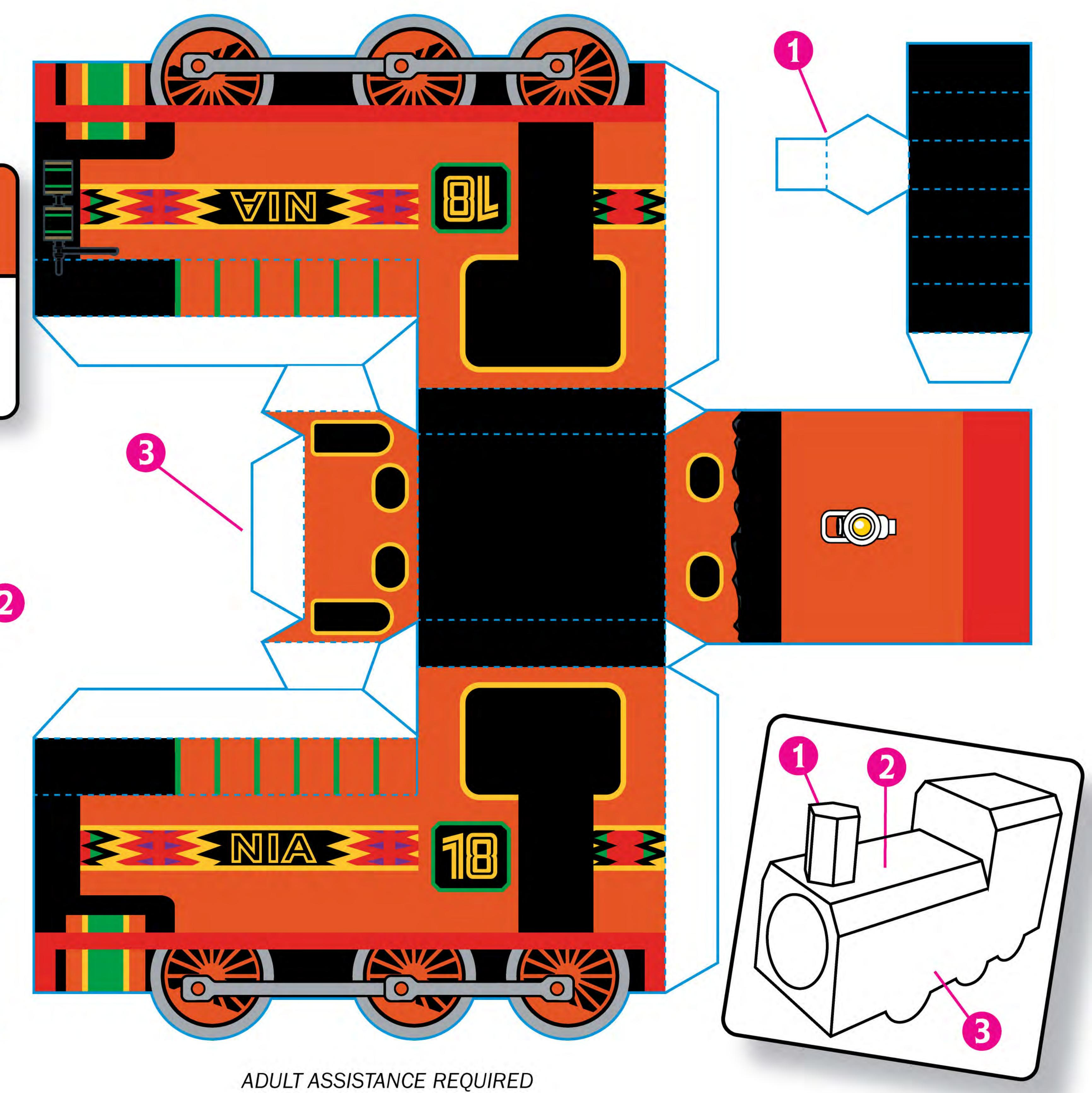


## RIAPAPER ENGINE

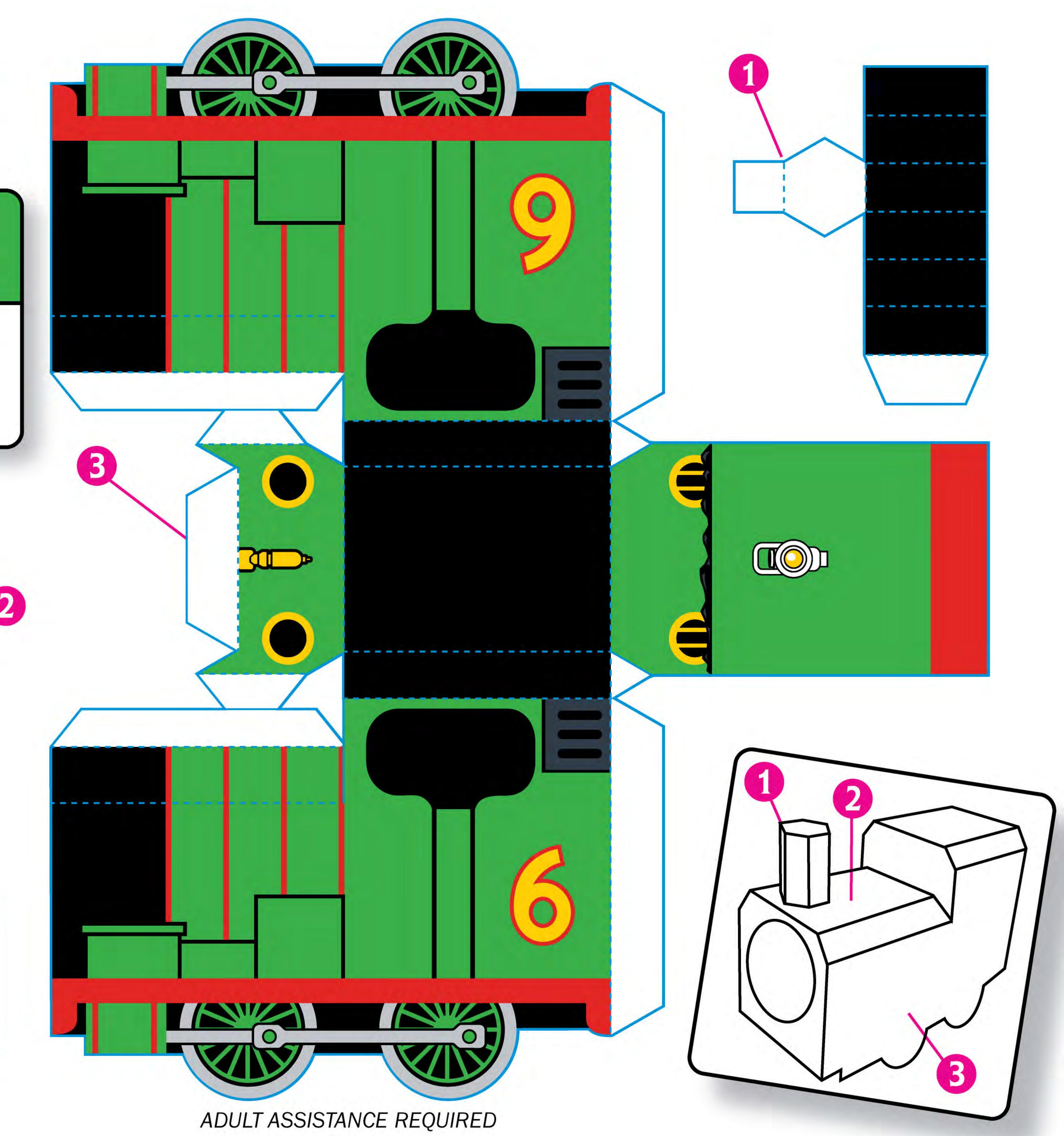
**Instructions:** Cut along the solid **blue** line and fold along the dotted lines. Use glue or tape to hold paper together.





# PERCY PAPER ENGINE

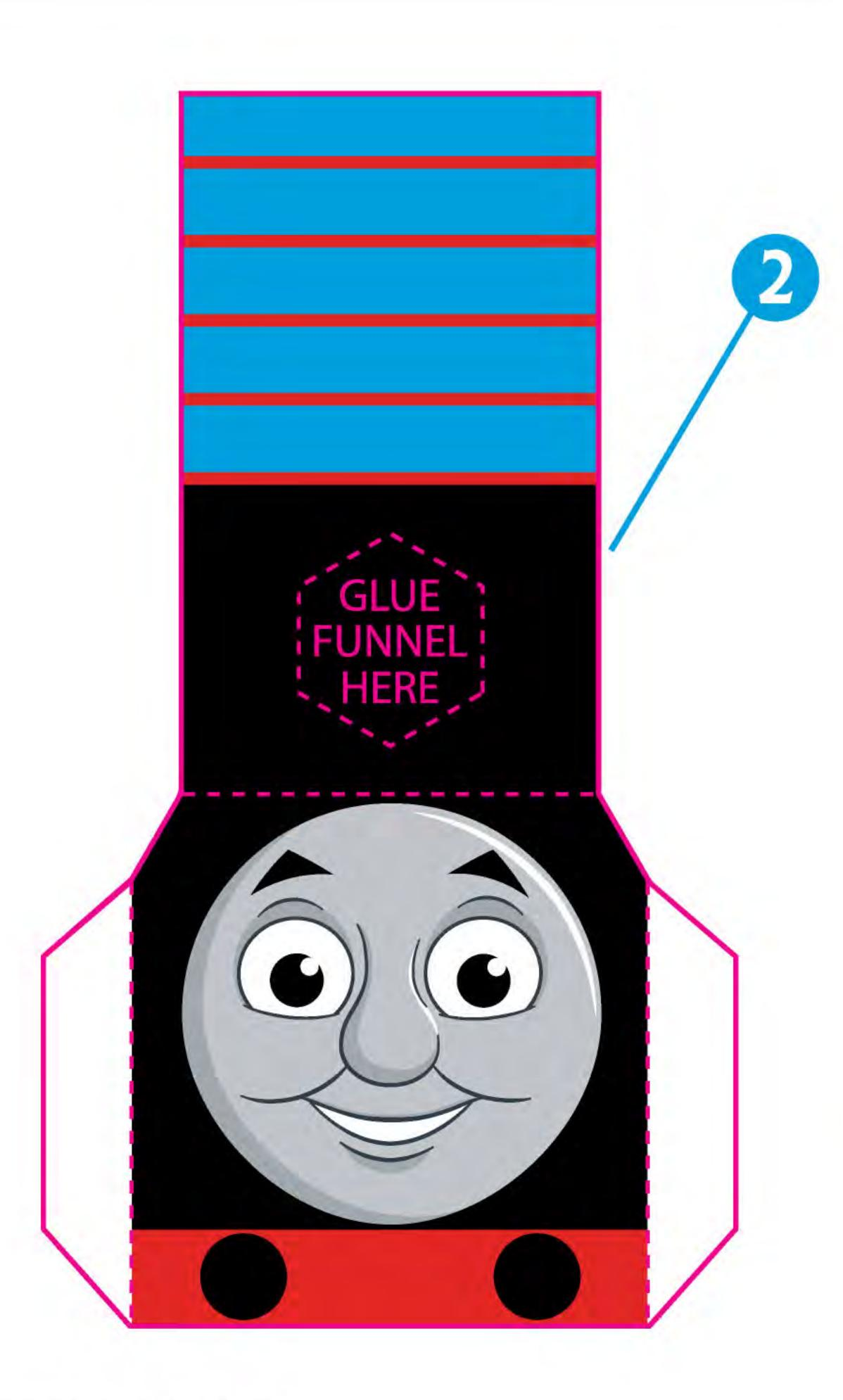
Instructions: Cut along the solid blue line and fold along the dotted lines. Use glue or tape to hold paper together.

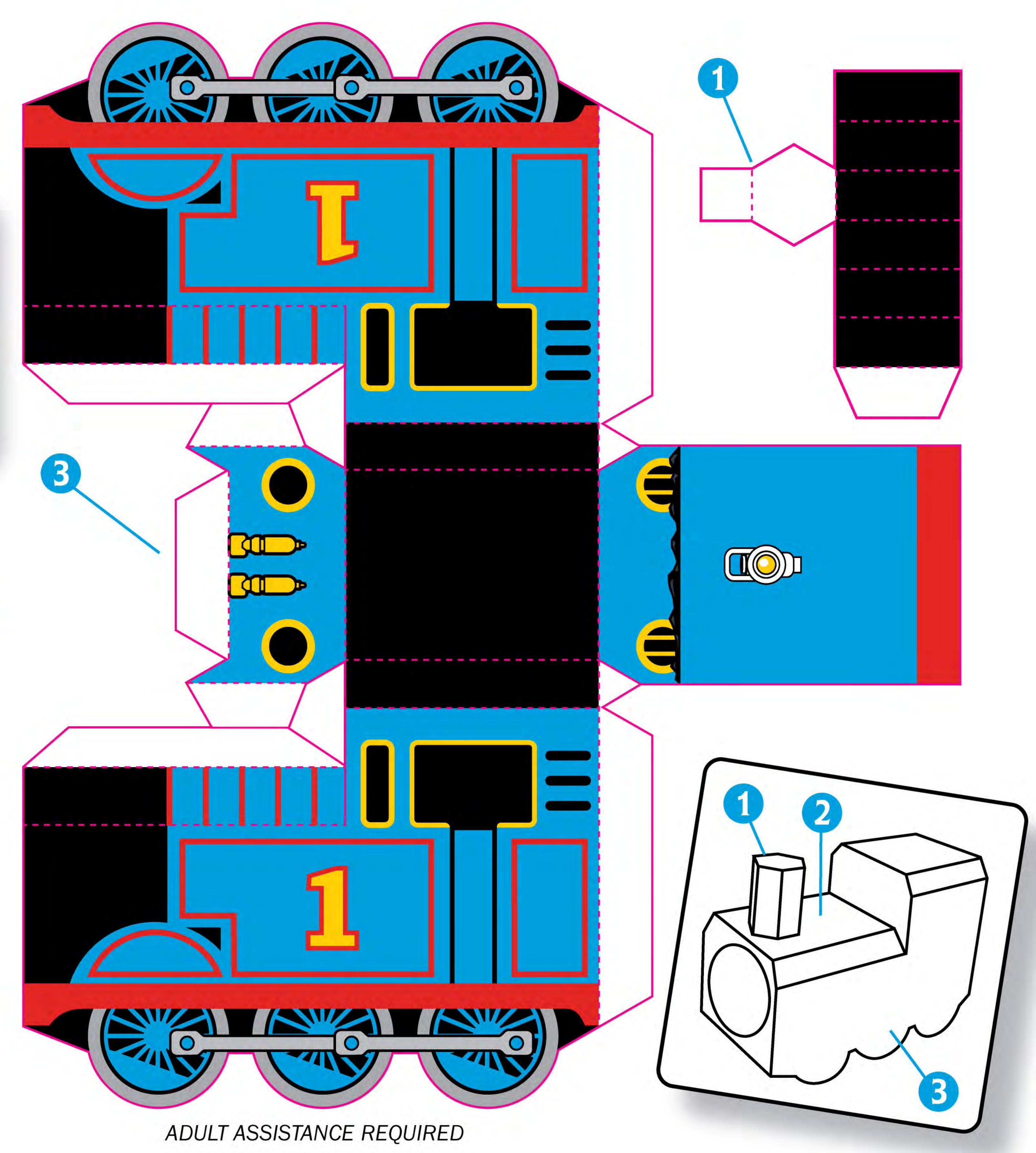






## THOMAS PAPER ENGINE


Instructions: Cut along the solid magenta line and fold along the dotted lines. Use glue or tape to hold paper together.















### Ruth needs help building her new invention!


## THOMAS & FRIENDS • MACHINERY •


#### **COLOUR THE TOOLS!**





For more Thomas & Friends fun, visit: WWW.THOMASANDFRIENDS.COM


©2019 Gullane (Thomas) Limited.











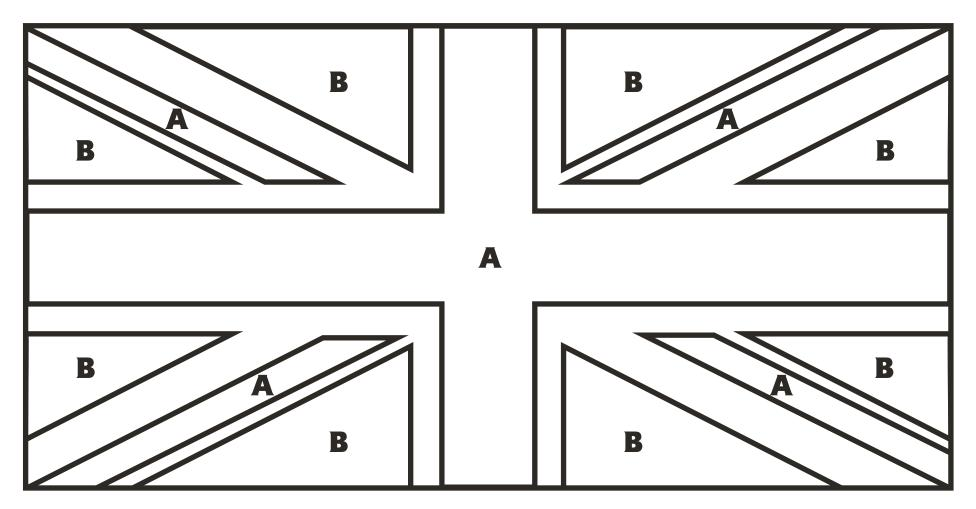


### COLOUR A RED





### COLOUR B BLUE





























©2019 Gullane (Thomas) Limited

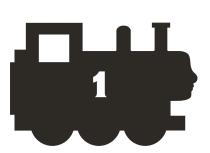







Draw a line to connect the number to the correct engine!

















INSTRUCTIONS: Cut out the entire picture along the dotted line. Using the white lines as a guide, cut out the pieces. Scatter the pieces on a table and try and put the puzzle back together. For future play, ask an adult to help you glue a piece of cardboard to the back of the picture, before cutting out the squares.






INSTRUCTIONS: Cut out the entire picture along the dotted line. Using the white lines as a guide, cut out the pieces. Scatter the pieces on a table and try and put the puzzle back together. For future play, ask an adult to help you glue a piece of cardboard to the back of the picture, before cutting out the squares.






INSTRUCTIONS: Cut out the entire picture along the dotted line. Using the white lines as a guide, cut out the pieces. Scatter the pieces on a table and try and put the puzzle back together. For future play, ask an adult to help you glue a piece of cardboard to the back of the picture, before cutting out the squares.









between the 2 pictures?








Can you spot all 5 differences between the 2 pictures?




#### Spot the difference between these images!














#### Can you find the 5 differences between the two images?









Race to help the Steam Team find the words!

TEAM RESCUE TOGETHER GIVING BACKUP UNITE

HELP ENGINES PERCY

TOGETHERVASKJB

ESIFVSPERCYUSA


AKVBAFUSDTHLKC


M P I L R D A C B K D E Y K


TWNONJHUNITELU

ENGINESEMYHGHP

### THOMAS & FRIENDS...











Trace the letters to finish the names!










For more Thomas & Friends fun, visit: \\ WWW.THOMASANDFRIENDS.COM


©2019 Gullane (Thomas) Limited.









## THOMAS & FRIENDS...











\ IA

Trace the letters to finish the names!









EBECCA


For more Thomas & Friends fun, visit: \\ WWW.THOMASANDFRIENDS.COM

©2019 Gullane (Thomas) Limited.




Draw a line to connect the number to the correct engine!















For more Thomas & Friends fun, visit: WWW.THOMASANDFRIENDS.COM

©2019 Gullane (Thomas) Limited.




©2019 Gullane (Thomas) Limited

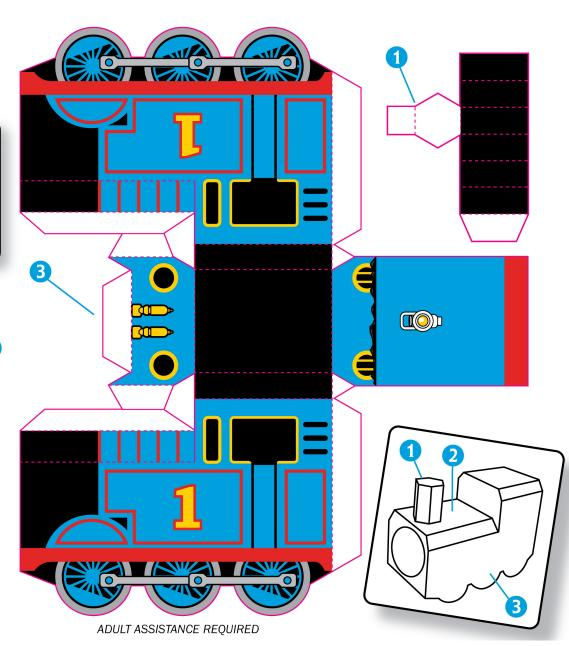




## THOMAS PAPER ENGINE

**Instructions:** Cut along the solid **magenta** line and fold along the dotted lines. Use glue or tape to hold paper together.





©2020 Gullane (Thomas) Limited.

