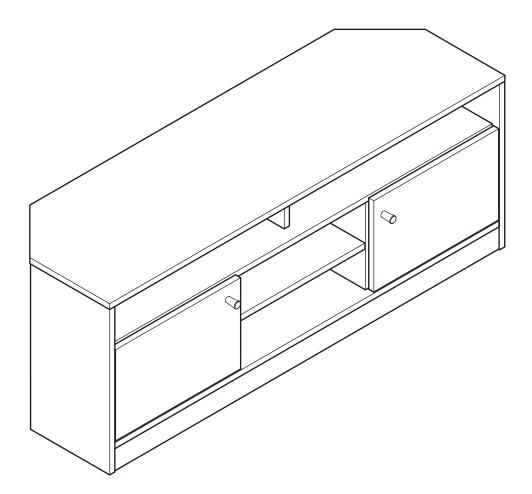
Corners Large habitat[©] **TV Unit**





A Safety and Care Advice

Product Details

Rose Gold 922/0159

IMPORTANT, RETAIN FOR FUTURE REFERENCE: READ CAREFULLY.

room) as possible.

unit or your floor.

• Assemble the item as close

• Assemble on a soft level

to its final position(in the same

surface to avoid damaging the

• Keep children and animals away from the work area, small parts could choke if swallowed.

• Make sure you have enough space to layout the parts before starting.

•This product has been constructed to be used in the domestic environment only and not for commercial purposes.

Care and maintenance

• Only clean using a damp cloth and mild detergent. Do not use abrasive cleaners.

• Use a dry cloth to clean the product, furniture polish is not recommended.

•From time to time check that there are no loose screws, nuts or bolts.

If there are please re-tighten.

• This product should not be discarded with household waste . Take to your local authority waste disposal centre.

as this could damage the unit.

Only use hand screwdrivers.

• Dispose of all packaging

carefully and responsibly.

easier with 2 people.

• Parts of the assembly will be

• We do not

use of power drill/drivers for

recommend the

inserting screws

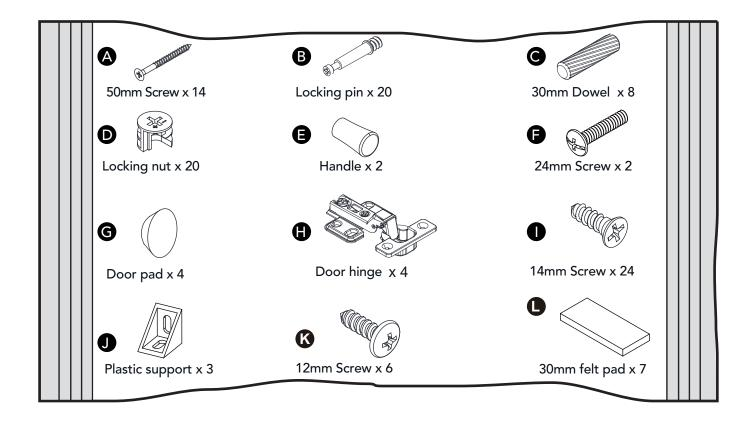
Additional Guidance

- Assemble all parts and bolts loosely during assembly, only once the product is complete should you fully tighten the bolts.
- Regularly check and ensure that all bolts and fittings are tightend properly.

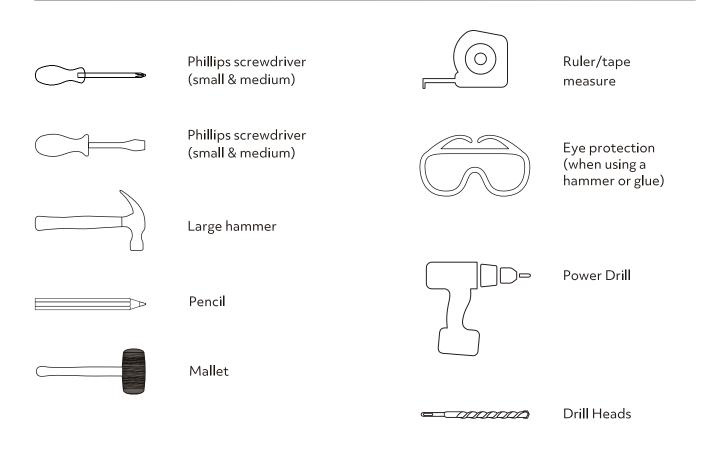
• This product is compliant EN12521 ; BS4875-7 ; EN14749

Fittings (Shown to scale)

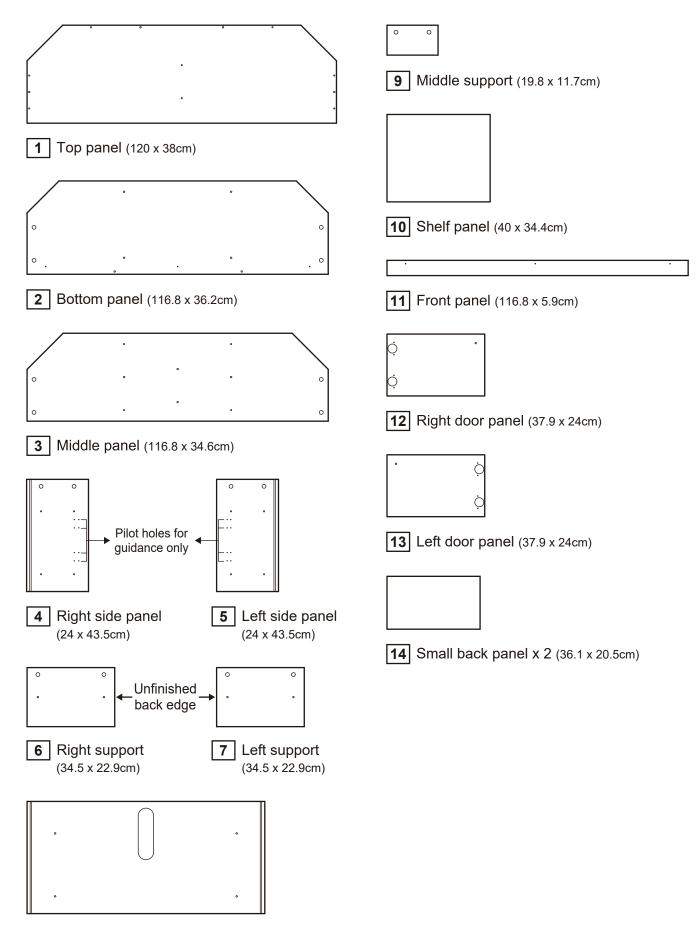
Bag 1



Tools required



Panels



Back panel (92.2 x 43.6cm)

