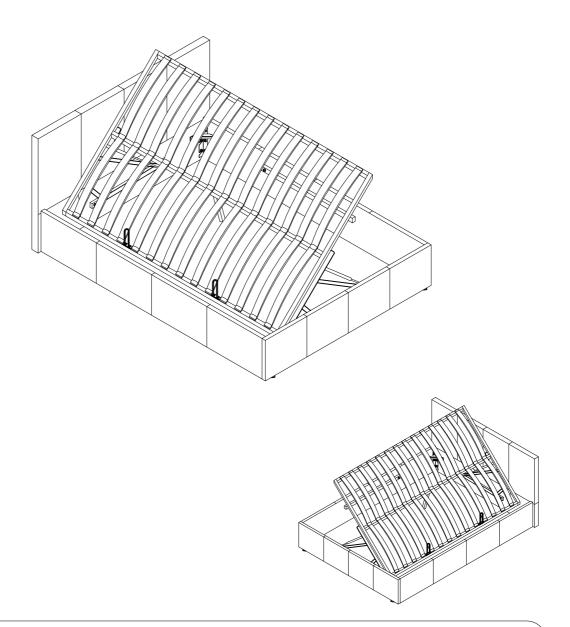
Heathdon/ habitat © Lavendon



Spare Parts

- www.argos-support.co.uk
- ☑ Help@ClickSpares.co.uk
- **3** 0370 112 1928

Customer Support

2 0345 640 2020



Safety and Care Advice

Product Details

4' Bed Grev Fabric 954/0554

4' Bed Grev PU 943/2947

4' Bed Black PU 951/4827

4'6 Bed Black PU 944/8010 4'6 Bed Grev PU 940/6007

IMPORTANT, RETAIN FOR FUTURE REFERENCE: READ CAREFULLY.

- Keep children and animals away from the work area, small parts could choke if swallowed.
- Make sure you have enough space to layout the parts before starting.
- This product has been constructed to be used in the domestic environment only and not for commercial purposes.
- Assemble the item as close to its final position (in the same room) as possible.
- Assemble on a soft level surface to avoid damaging the unit or your floor.



• We do not recommend the use of power drill/drivers for inserting screws

as this could damage the unit. Only use hand screwdrivers.

- Parts of the assembly will be easier with 2 people.
- Dispose of all packaging carefully and responsibly.

Care and maintenance

- Only clean using a damp cloth and mild detergent. Do not use abrasive cleaners.
- Use a dry cloth to clean the product, furniture polish is not recommended.
- From time to time check that there are no loose screws, nuts or bolts. If there are please re-tighten.
- This product should not be discarded with household waste. Take to your local authority waste disposal centre.

Important Ottoman Safety Warnings

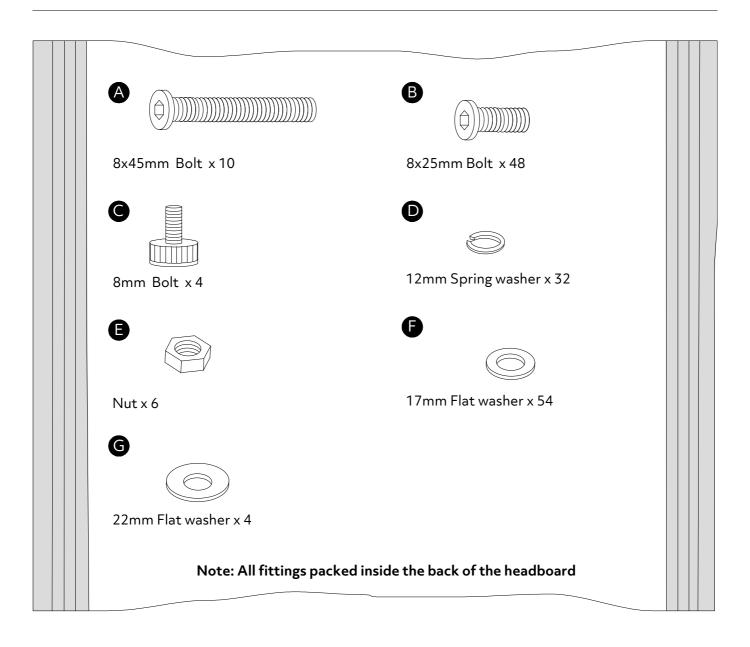
- Caution. This bed uses a pressurised mechanism.
- Use caution when operating Always use two hands at arm's length, and only where illustrated on the product.
- You must ensure the mattress is on the bed frame before lifting the mechanism Failure to do so may result in injury.
- Please ensure Children and pets are kept away from the bed when operating the bed mechanism.
- If removing the mattress, make sure that the frame is secured as it could flip open.
- Only use the storage compartment when when the frame is fully raised in the 'up' position.
- No children or animals are left unattended when the frame is in the 'up' position.
- Do not remain on the bed whilst the lifting mechanism is in use.
- Beware of Entrapment Keep both hands clear of mechanism when operating the mechanism.
- When lifting the bed remove all bedding Except the fitted sheet.



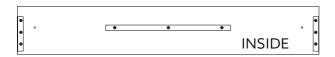


Sainsbury's Argos is a trading name of both: Argos Limited, Registered office: 489-499 Avebury Boulevard, Milton Keynes, United Kingdom, MK9 2NW, registered number: 01081551 (England and Wales); and Sainsbury's Supermarkets Limited, Registered office: 33 Holborn, London, EC1N 2HT, registered number: 03261722 (England and Wales). Both companies are subsidiaries of J Sainsbury's plc. Argos (N.I.) Ltd, Forestside Shopping Centre, Upper Galwally, Belfast, United Kingdom, BT8 6FX. Argos Distributors (Ireland) Limited, Unit7, Ashbourne Retail Park, Ballybin Road, Ashbourne, County Meath, Ireland.

Fittings (Shown to scale)



Parts



1 Side rail x 2 (4'/4'6-1930 x 305mm)



2 Footboard x1 (4'-1300 x 305mm) (4'6-1450 x 305mm)

Note: Packed inside the back of the headboard



4 Wooden rail x2 (4'/4'6-800 x 40mm)



6 Bentwood slats x 28 (4'-598 x 9 x 53mm) Bentwood slats x 28 (4'6-675 x 9 x 53mm) **Note: Packed inside the back**

Note: Packed inside the back of the headboard

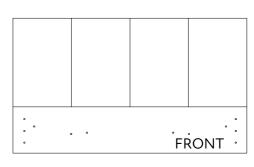


8 Mattress support bracket x 2
Note: Packed inside the back
of the headboard



10 Ottoman end frame (Footboard) x 1 (4'-1213 x 85mm)(4'6-1363 x 85mm)

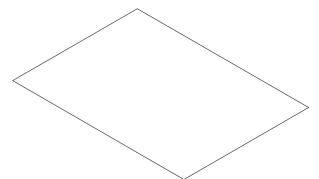
Note: Packed inside the back of the headboard



3 Headboard x1 (4'-1350 x 860mm) (4'6-1500 x 860mm)



5 Hinge Mechanism (x 1 pair) NOTE: PISTON ATTACHED



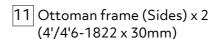
7 Fabric base x 1 (4'-1965 x 1280mm) (4'6-1965 x1430mm)

Note: Packed inside the back of the headboard



9 Ottoman end frame (Headboard) x 1 (4'-1213 x 85mm)(4'6-1363 x85mm)

Note: Packed inside the back of the headboard



Parts

12 Ottoman frame centre support x 1 (4'/4'6-1822 x 30mm)
Note: Extra holes



14 Support Leg x 1 (25 × 205mm)

Note: Packed inside the back

of the headboard



Metal corner plate x 4 (169 x 35mm)

Note: Packed inside the back

of the headboard



Double slat caps x 14 (4'-55mm)
Double slat caps x 14 (4'6-55mm)
Note: Packed inside the back
of the headboard



15 Single slat caps x 28 (4'-55mm) Single slat caps x 28 (4'6-55mm) Note: Packed inside the back of the headboard

Tools required



Allen key (Supplied)



Ruler/tape measure

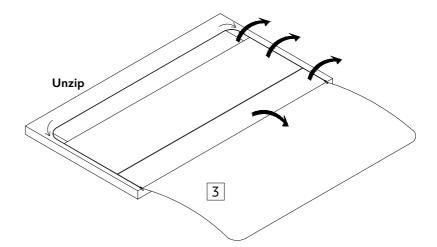


Spanner (Supplied)



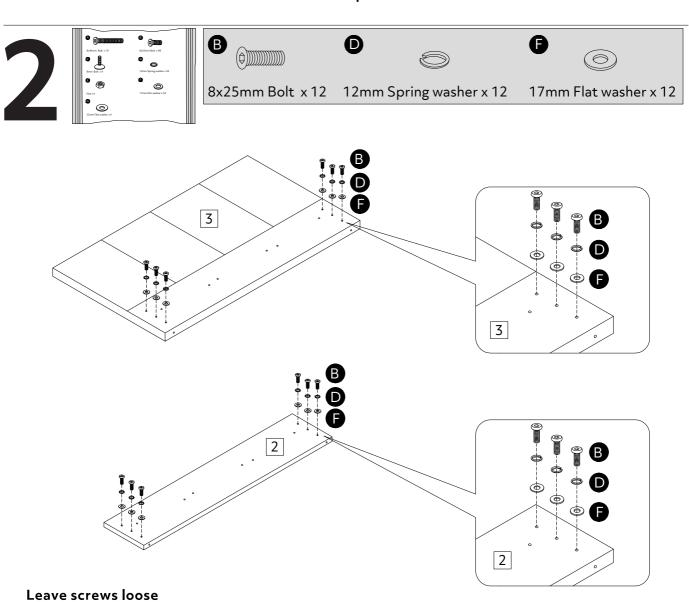
Box spanner (Supplied)

Components packed inside back of headboard

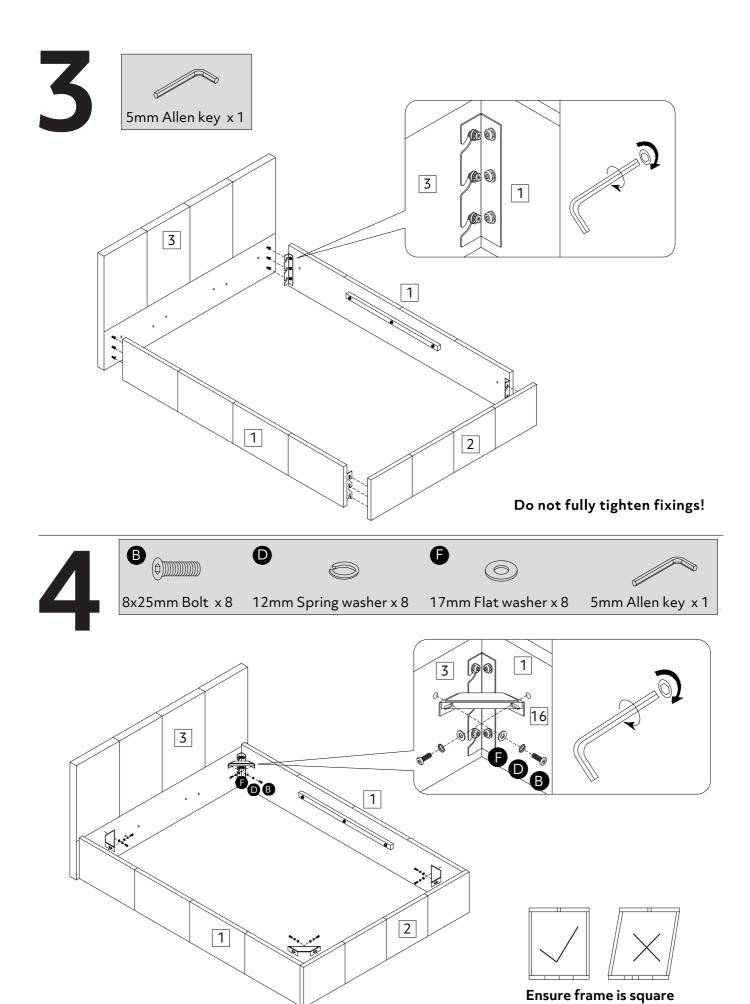


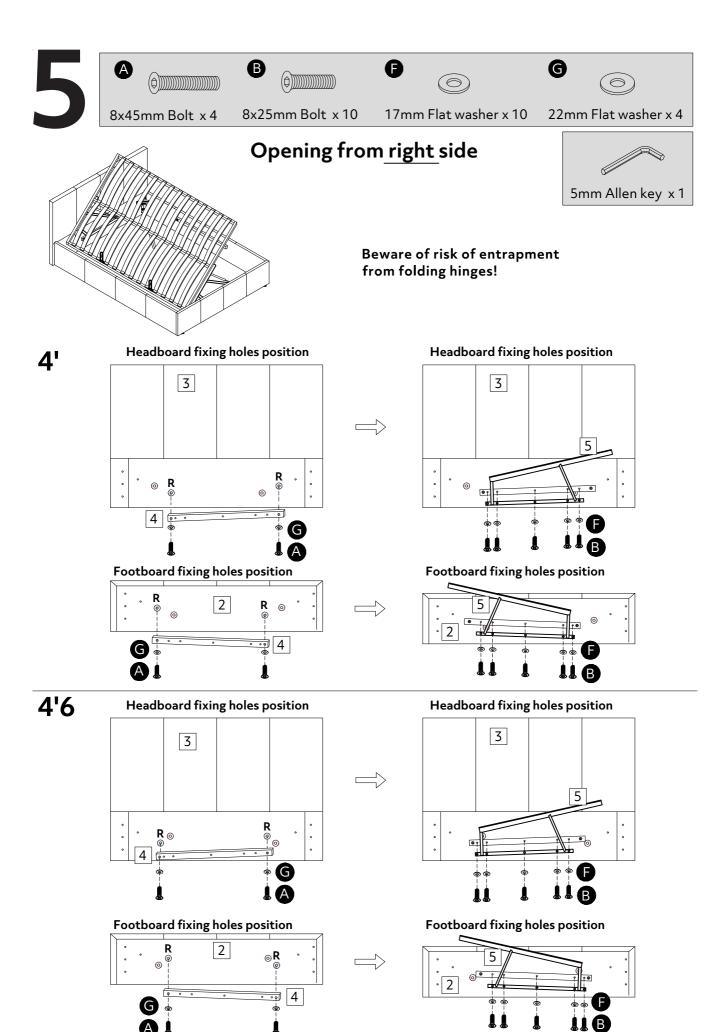
WARNING!
The headboard is heavy.
Lift with care.

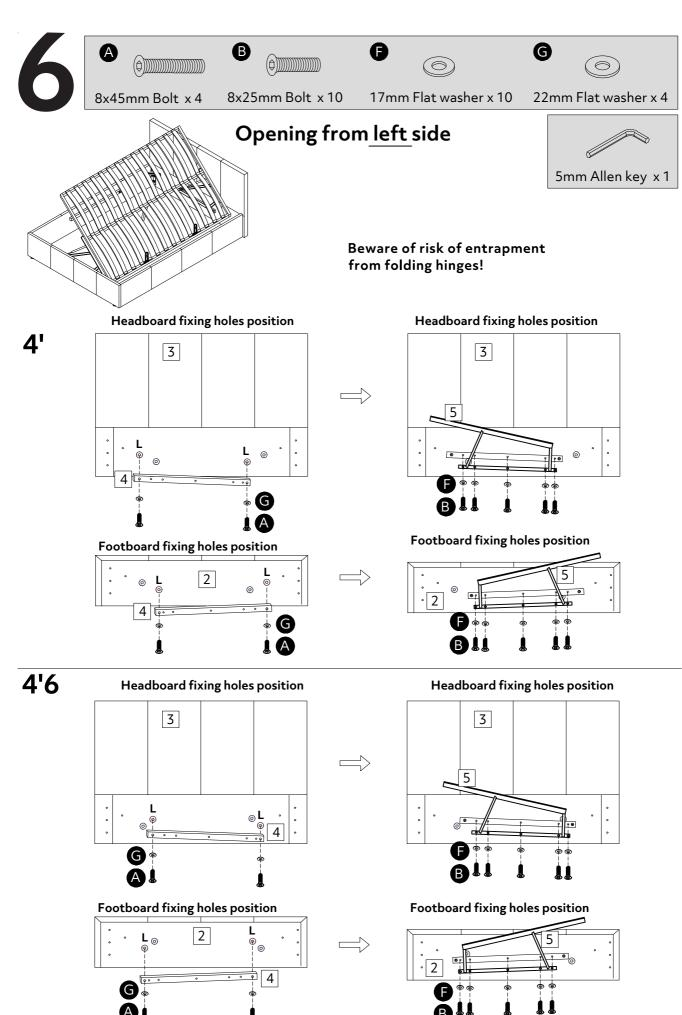
Shown upside down



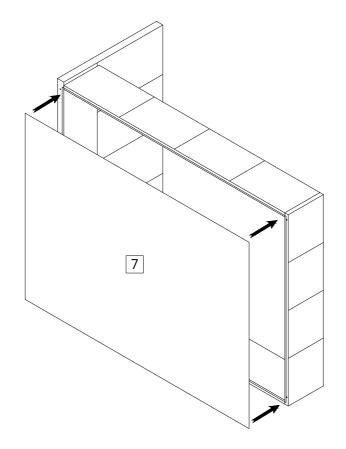
7











Velcro fastening

