## CATO 110cm Desk

### **Assembly Instructions** - Please keep for future reference

#### CATO-DE-AW16-A

#### **Dimensions**

Width – 75 cm Depth – 45 cm Height – 76cm





Important – Please read these instructions before assembly





### Important - Please read these instructions fully before starting assembly

#### DO NOT TIGHTEN UNTIL ALL PARTS ARE IN POSITION.

Plan to assemble the furniture as near as possible to the place you intend it to be used.

Do not place your furniture directly in front of radiators, fires, or any source of direct heat.

Ensure that the surface on which you are assembling furniture is clean and flat.

Before commencing assembly, please identify all components.

Do not discard the packaging until the unit is fully assembled to ensure that no fittings or components are disposed of.

Cleaning of Solid Timber / Veneers and Lacquered Surfaces.

Any spillage should be removed immediately by using a damp cloth, then wiping dry the surface with a clean dry duster.

Repeat this procedure for periodic cleaning.

The use of furniture polishes or sprays is not necessary or recommedned.



#### **General information**

If for any reason you should have problems with your Habitat product, please contact the store from which you purchased it.

Please retain your receipt as proof of purchase.

If you have any comments or suggestions regarding this product, assembly instructions or service

received, please contact the store or Habitat Head Office via its web site: www.habitat.co.uk or write directly to: Habitat Retail Ltd. 489-499 Avebury Boulevard, Milton Keynes MK9 2NW

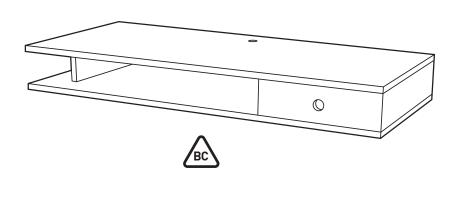
# **Components - Panels**

If you need help or have damaged or missing parts, email: customerservices@habitat.co.uk or call: 0344 499 4686

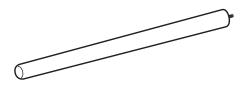
## Please check you have all the panels listed below



 $\textbf{Note:} \ \text{There are 'Batch Code' labels where shown on the indicated items, these should be retained.}$ 



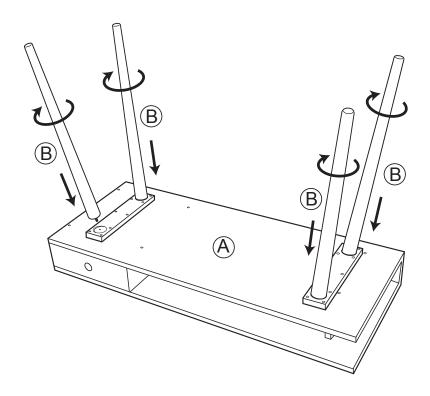






# **Assembly Instructions**

## Step 1



## Step 2



Be careful when turning desk upright - 2 person lift!

