
# Toby Rise & Recliner





# Safety and Care Advice

## **Product Details**

9340967 TOBY RISE AND RECLINER CHAIR BLACK 8829434 TOBY RISE AND RECLINER CHAIR GREY 8894029 TOBY RISE AND RECLINER CHAIR CHOCOLATE

# IMPORTANT, RETAIN FOR FUTURE REFERENCE: READ CAREFULLY.

- Keepchildrenandanimals away from the work area, small parts could choke if swallowed.
- Assemble the item as close to its final position(in the same room) as possible
- Make sure you have enough space to layout the parts before starting.

 This product has been constructed to be used in the domestic environment only and not for commercial purposes.

- Assemble on a soft level
- surface to avoid damaging the unit or your floor.



• We do not recommend the use of power drill/drivers for inserting screws

as this could damage the unit. Only usehandscrewdrivers.

- Parts of the assembly will be easier with 2 people.
- Dispose of all packaging carefully and responsibly.

# Care and maintenance

• Only clean using a damp cloth and mild detergent. Do not use abrasive cleaners.

• Use a dry cloth to clean the product, furniture polish is not recommended.

 From time to time check that there are no loosescrews, nuts or bolts. If there are please re-tighten.

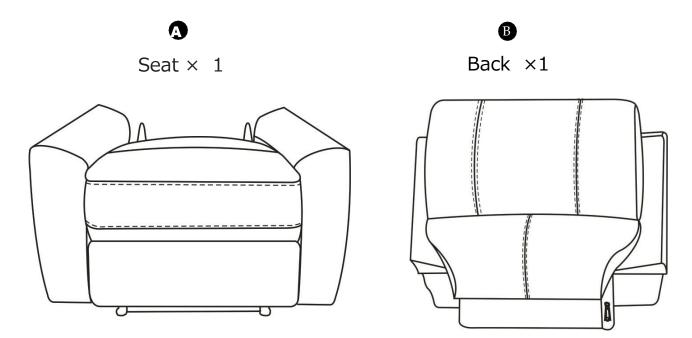
• This product should not be discarded with household waste. Taketo your local authority waste disposal centre.

• Assemble all parts and bolts loosely during assembly, only once the product is complete should you fully tighten the bolts.

- Regularly check and ensure that all bolts and fittings are tightend properly.
- Maximum user weight 110kg
- This product is compliant BS EN12520

Sainsbury's Argos is a trading name of both: Argos Limited, Registered office: 489-499 Avebury Boulevard, Milton Keynes, United Kingdom, MK9 2NW, registered number: 01081551 (England and Wales); and Sainsbury's Supermarkets Limited, Registered office: 33 Holborn, London, EC1N 2HT, registered number: 03261722 (England and Wales). Both companies are subsidiaries of J Sainsbury's plc.

# COMPONENTS



D


C

Left Arm Cushion  $\times 1$ 





e




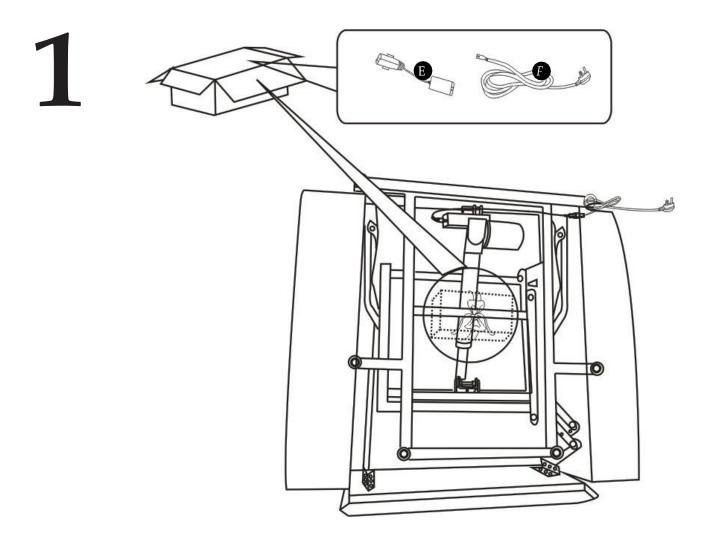


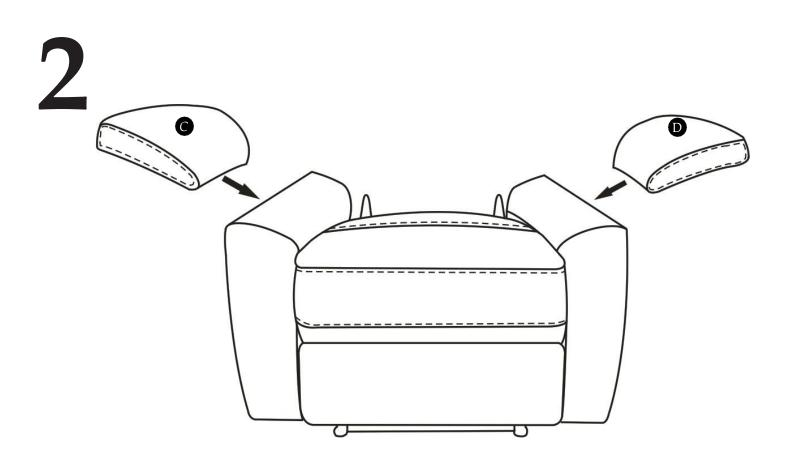


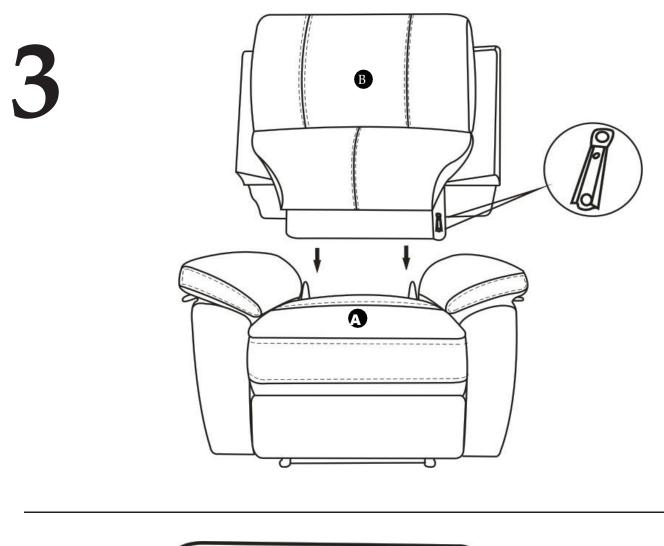


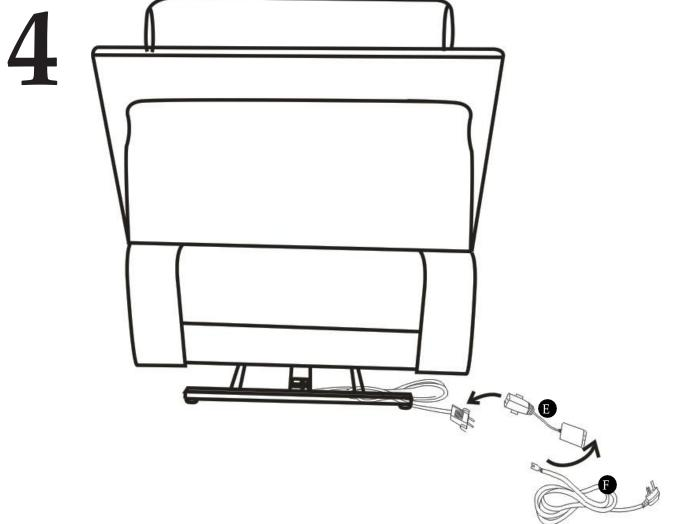
 $\mathsf{Cable}\times 1$ 

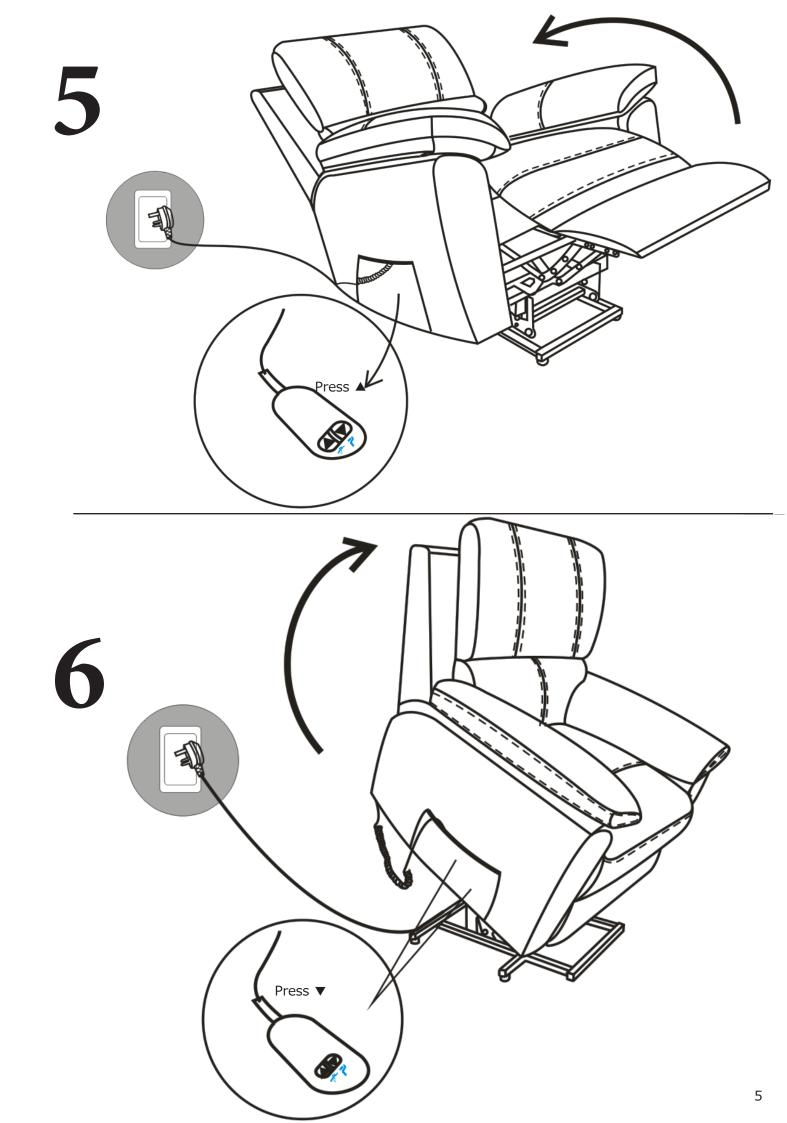















# Sainsburys Argos Upholstery Care Guide

The below advice is to help you maintain your sofa to ensure you can get the very best out of it.

Once you have received your sofa please reshape and plump the cushions back to their original shape, it may take a few days for any creases to drop out.

#### Cushion Care

Your Cushions will soften over time, to maximise your comfort and the life of the cushions follow the advice below

<u>Fibre</u> - Fibre Cushions need to be cared for daily. It is recommended that they are plumped by shaking and squeezing to even out the fibres every day. This will provide longer lasting comfort and life.

<u>Foam</u> – Foam cushions will naturally soften within the first few weeks. To ensure even wear swap cushions around from favourite seat locations and flip them where possible.

## General Care Advise

- Vacuum clean your upholstery at least once a week, dust removal may be improved by pre-brushing with a soft cloth.
- Chenille, velour and velvets may flatten in use, crush marks and random shading will occur. This is a normal characteristic of this fabric.
- Periodically check and re-tighten feet where required.
- Keep upholstery out of direct sunlight to avoid discolouring.
- Do not place the furniture in a conservatory, excessively dry or humid conditions.
- Avoid sharp items such as toys, jean rivets and buckles coming into contact with the upholstery as these can easily snag, tear or pull the fabric.
- To maintain the appearance and durability of your suit, restrain children and pets from climbing and jumping on the sofa.
- Leather is a natural product and can display natural marks and characteristics such as healed scars, grain directions and creases. These are natural features not faults. Please dust leather regular and clean with a damp cloth.

## For accidental spills or stains

## <u>Do's</u>

- Do blot or soak up spills immediately using a dry soft colourfast cloth
- Do use specialist upholstery cleaner if needed, always follow the manufacturer's instructions and always conduct a pat

#### <u>Don'ts</u>

- Don't rub or scrub with a cloth as this could damage the fabric and remove the colour
- Don't use washing up liquid, detergents or bleach to remove stains
- Don't soak or allow fabric to become wet