
# Small Fabric Ottoman





## A Safety and Care Advice

#### **Product Details**

Small Mustard Fabric Ottoman Small Navy Fabric Ottoman Small Grey fabric Ottoman 716/5467 735/3152 756/3258

## IMPORTANT, RETAIN FOR FUTURE REFERENCE: READ CAREFULLY.

• Keep children and animals away from the work area, small parts could choke if swallowed.

• Make sure you have enough space to layout the parts before starting.

• This product has been constructed to be used in the domestic environment only and not for commercial purposes.

### Care and maintenance

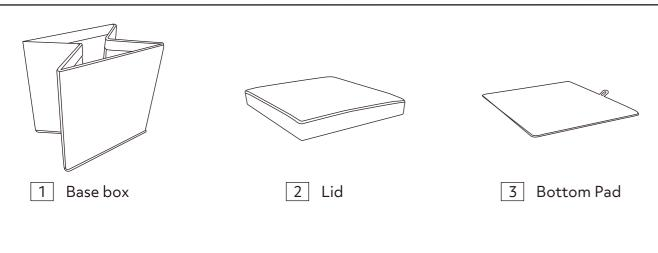
• Only clean using a damp cloth and mild detergent. Do not use abrasive cleaners.

• Use a dry cloth to clean the product, furniture polish is not recommended.

## **Additional Guidance**

- Maximum user weight 80kg
- This product is compliant BS 5852

#### Panels



Sainsbury's Argos is a trading name of both: Argos Limited, Registered office: 489-499 Avebury Boulevard, Milton Keynes, United Kingdom, MK9 2NW, registered number: 01081551 (England and Wales); and Sainsbury's Supermarkets Limited, Registered office: 33 Holborn, London, EC1N 2HT, registered number: 03261722 (England and Wales). Both companies are subsidiaries of J Sainsbury's plc.

• Assemble the item as close to its final position (in the same room) as possible.

• Assemble on a soft level surface to avoid damaging the unit or your floor.

• From time to time check that there

are no loose screws, nuts or bolts.

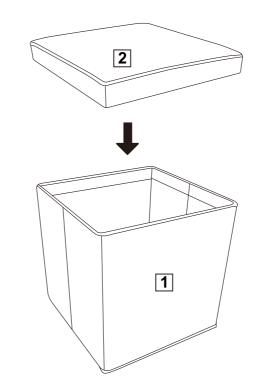
If there are please re-tighten.

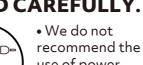
as this could damage the unit.

Only use hand screwdrivers. • Parts of the assembly will be easier with 2 people.

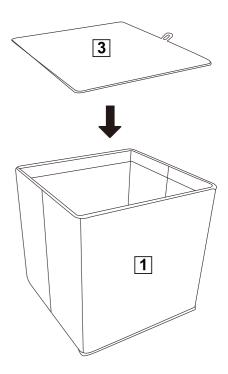
• Dispose of all packaging carefully and responsibly.

• This product should not be discarded with household waste.Take to your local authority waste disposal centre. 3

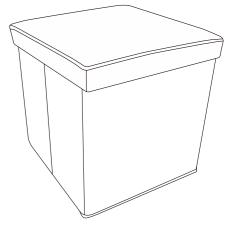












Assemble is complete