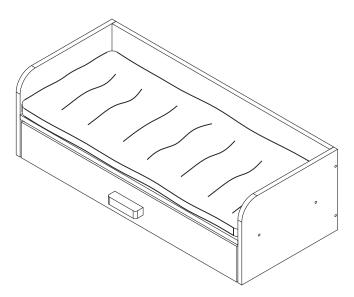
# Designafriend Wooden Bed Argos Cat No:392-7032

Assembly & User Instructions - Please keep for future reference





#### **Important**

Age: 3 years +

#### Important – Please read these instructions fully before assembly or use

These instructions contain important information which will help you get the best from your product and ensure safe and correct assembly, use and maintenance.

If you need help or have damaged or missing parts, call the Customer Helpline:0345 640 0800



#### Important – Please read these instructions fully before assembly or use

- Keep small parts necessary for assembly out of children's reach.
- · Adult assembly required. Phillips Screwdriver required.
- · This item must be used on level ground. DO NOT use on an uneven surface.
- · Adult supervision advised when item is in use.
- · Follow the age recommendation.
- Please retain all the information relating to this product for future reference.



WARNING: CHOKING HAZARD - Small parts. Not for children under 3 years.

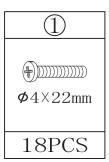
### **Parts**

Please check you have all the parts and fittings listed below

### PRODUCT PARTS:

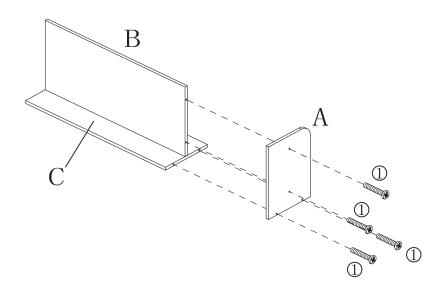
A	В	С	D	Е	F
				00	
1PC	1PC	1PC	1PC	1PC	1PC
G	Н	I	J	K	
1PC	2PCS	1PC	1PC	1PC	

### **HARDWARE:**

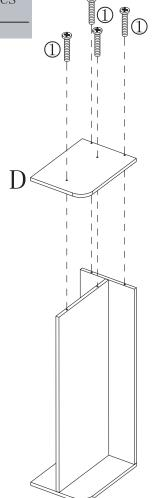


## **Assembly Instruction**

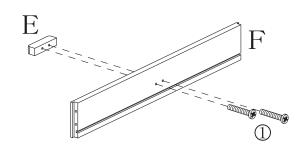




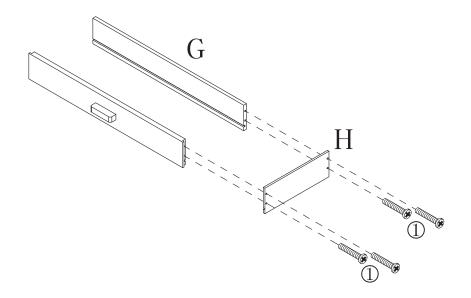




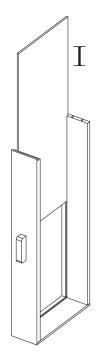




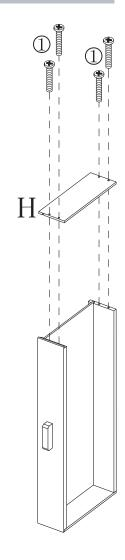




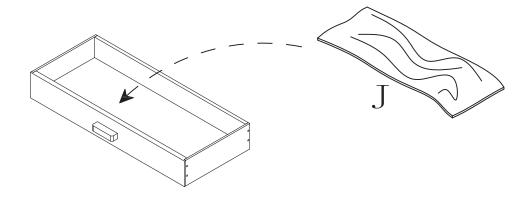
## Step 5



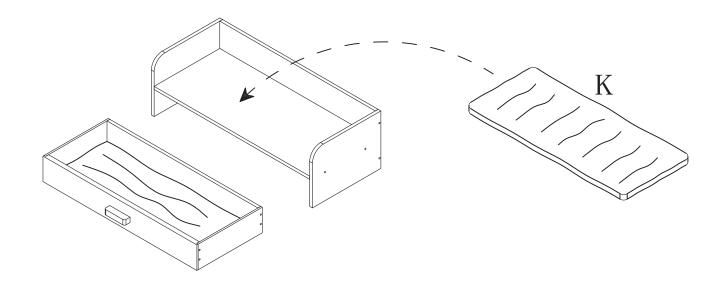
#### 



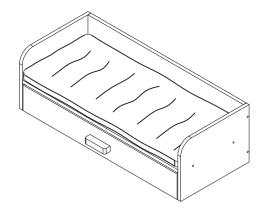
# Step 7



# Step 8



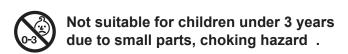
# Step 9



### General

- 1. Check the unit regularly to ensure that all fixings are secure.
- 2.Re-tighten any loose fixings. If any parts are warn stop using the unit.





Produced for Chad Valley Toys. Country of origin: China

**Argos Limited** 

Address: 489 - 499 Avebury Boulevard, Central Milton Keynes, MK9 2NW. Visit: www.argos.co.uk/chadvalley