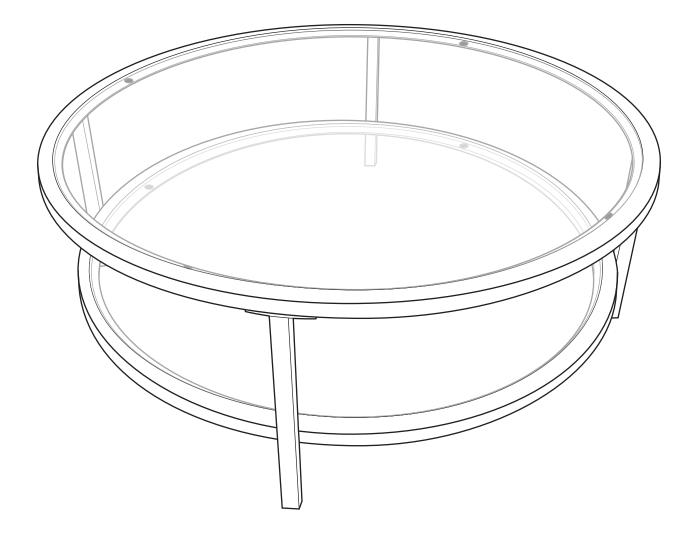
# Boutique habitat<sup>∞</sup> Glass Coffee Table





# Safety and Care Advice

#### **Product Details**

HAB Boutique Glass Coffee Table Black – 3248278 HAB Boutique Glass Coffee Table Silver – 2201649

## IMPORTANT, RETAIN FOR FUTURE REFERENCE: READ CAREFULLY.

• Assemble on a soft level

surface to avoid damaging the

room) as possible.

unit or your floor.

• Assemble the item as close

to its final position (in the same

• Keep children and animals away from the work area, small parts could choke if swallowed.

• Make sure you have enough space to layout the parts before starting.

• This product has been constructed to be used in the domestic environment only and not for commercial purposes.

### **Care and maintenance**

- Only clean using a damp cloth and mild detergent. Do not use abrasive cleaners.
- Use a dry cloth to clean the product, furniture polish is not recommended.

• From time to time check that there are no loose screws, nuts or bolts. If there are please re-tighten. • This product should not be discarded with household waste.Take to your local authority waste disposal centre.

as this could damage the unit.

Only use hand screwdrivers.

• Parts of the assembly will be

easier with 2 people.

• Dispose of all packaging

carefully and responsibly.

• We do not

use of power drill/drivers for

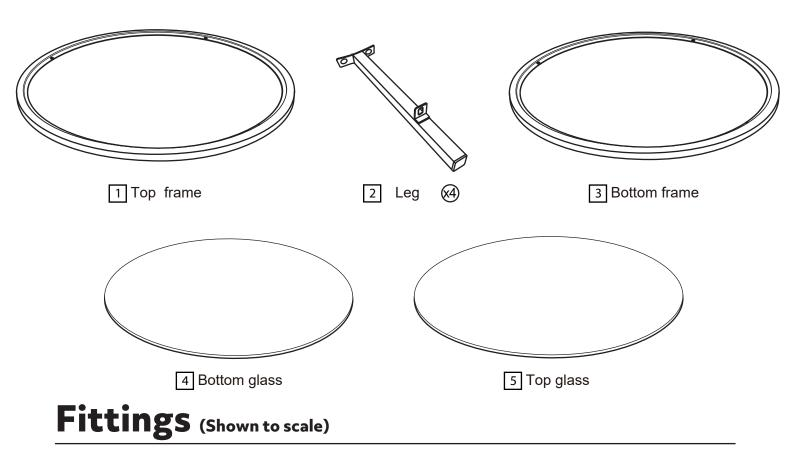
recommend the

inserting screws

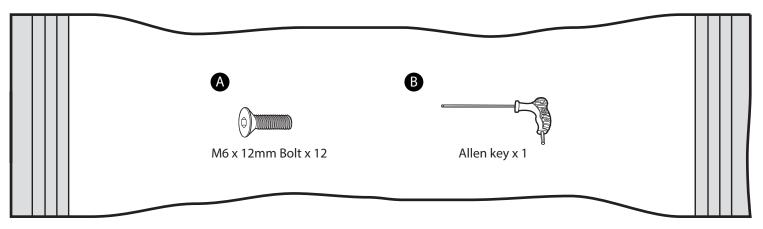
### **Additional Guidance**

- Assemble all parts and bolts loosely during assembly, only once the product is complete should you fully tighten the bolts.
- Regularly check and ensure that all bolts and fittings are tightend properly.
- This product is compliant BS EN 12521:2015

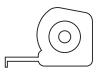
## Parts



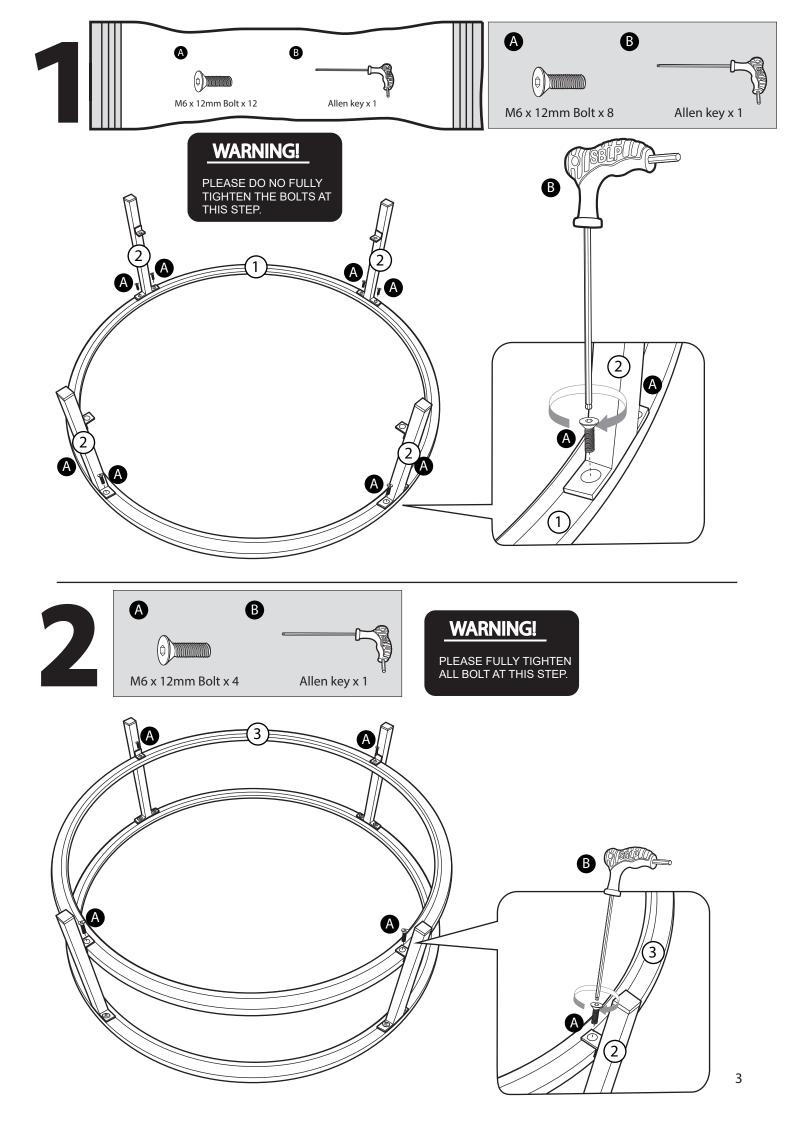
Bag 1



# **Tools required**



Ruler/tape measure





## WARNING!

#### PLACE THE GLASS TOP CAREFULLY INTO THE FRAME AND ADJUST TO CORRECT POSITION.

