N 50, Built-in oven, 60 x 60 cm, Graphite-Grey B3ACE4HG0B









Included accessories

2 x combination grid, 1 x universal pan

Optional accessories

Z11AB15A0 : Baking tray, non-stick ceramic coated , Z11AU15A0 : , Z11CB10E0 : Baking tray, grey enamelled , Z11CR10X0 : Baking and roasting grid (standard) , Z11CU10E0 : , Z11GT10X3 : Glass roasting dish, 5,4l , Z11TE25X0 : , Z11TF25X0 : , Z11TF36X0 : 3 level telescopic rails, full ext , Z11TI15X0 : Cliprails , Z11TJ25X0 : , Z11TJ35X0 : , Z1352X0 : , Z13CR10X0 : Baking and roasting grid (steam) , Z13CV05S0 : Cover Strip , Z1913X0 : Baking Stone , Z19DD10X0 : Steam set for ovens

Built-in Slide&Hide® oven with fixed handle - unrestricted access to the oven interior thanks to the fully retracting oven door

- $\sqrt{\mbox{ Hide}^{\mbox{\tiny 0}}}$ The fully retracting oven door.
- $\sqrt{\mbox{CircoTherm}^{\mbox{\tiny 0}}}$ Smart hot-air solution that lets you bake on up to three levels at once.
- $\sqrt{\,}$ LCD-Display simple, straightforward with large characters for clear reading
- $\sqrt{\ }$ Cliprails Place dishes exactly where you want them in your oven.

Features

Technical Data

Gross weight: 37.3 kg Color / Material Front: Graphite Construction type: Built-in

Integrated Cleaning system: Catalytic partial, Hydrolytic

Min. required niche size for installation (HxWxD) : 585-595 x 560-568

x 550 mm

Dimensions : 595 x 594 x 548 mm

Dimensions of the packed product (HxWxD) : 670 x 690 x 660 mm

Control Panel Material : Glass Door Material : Glass Net weight : 34.7 kg Usable volume of cavity : 71 l

Cooking method: Bottom heat, Conventional heat, Full width grill,

Hot Air, Hotair gentle, Hot air grilling, Pizza setting

First cavity material : Other Number of interior lights : 1

Length of electrical supply cord : $120.0\,$ cm

Interior Lights - cavity 1 : 1 Ease of access : Clip rails Clock function : Alarm, Off, On

Included accessories : $2 \times combination grid$, $1 \times universal pan$

Broil Element Wattages cavity 1 : 2700 W Convection Element Wattages cavity 1 : 1600 W

Energy efficiency rating : A

Energy consumption per cycle conventional (2010/30/EC) : 1.04 $\,$

kWh/cycle

Energy consumption per cycle forced air convection (2010/30/EC) :

0.81 kWh/cycle

Energy efficiency index (2010/30/EC): 95.3 %

Connection rating: 2990 W Fuse protection: 13 A Voltage: 220-240 V Frequency: 50; 60 Hz

Plug type: no plug (electrical connection by electrician)

Color / Material Front : Graphite

Energy input: Electric

Required cutout/niche size for installation (in) : x x Dimensions of the packed product : $26.37 \times 25.98 \times 27.16$

Net weight: 76.000 lbs Gross weight: 82.000 lbs

Length of electrical supply cord: 120.0 cm

Net weight: 34.7 kg

Included accessories : $2 \times combination grid$, $1 \times universal pan$





Feature:

Design

- Graphite-Grey Edition
- LCD Display (White)
- Electronic clock timer
- Slide&Hide® with fixed handle
- Bar handle
- Elongated designed dials, Retractable control dials, Bevelled oval controls
- Cavity inner surface: enamel grey
- 4 shelf positions

Features

- Heat reflective glass
- Control panel lock
- Heating up indicator Automatic start
- Manual rapid heating up
- Interior halogen light
- Cooling fan
- Stainless-steel fan

Cleaning

- EcoClean Direct : back panel
- EasyClean
- Full glass inner door

Programmes/functions

- Oven with 7 PC heating methods: CircoTherm[®], Top/bottom heat, Circo-roasting, Full surface grill, CircoTherm[®] intensive, Bottom heat, CircoTherm[®] gentle
- Temperature range 50 °C 275 °C

Accessories

- 2 x combination grid, 1 x universal pan
- 1 Clip rail, Stop function

Technical information

- Cavity volume: 71 litre
- 120 cm Cable length
- Nominal voltage: 220 240 V
- Total connected load electric: 2.99 KW
- Energy efficiency rating (acc. EU Nr. 65/2014): A
 Energy consumption per cycle in conventional mode:1.04 kWh
 Energy consumption per cycle in fan-forced convection mode:0.81

Number of cavities: Main cavity Heat source: electrical Cavity volume:71 litre

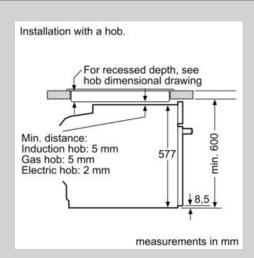
Performance/technical information

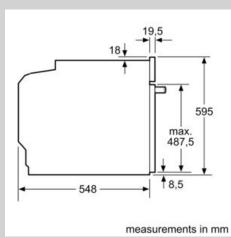
- Appliance dimension (hxwxd): 595 mm x 594 mm x 548 mm
- Niche dimension (hxwxd): 585 mm 595 mm x 560 mm 568 mm x 550 mm
- Please refer to the dimensions provided in the installation manual
- We recommend you to choose complementary products within N50, in order to assure an optimal design combination of your Built-In appliances.

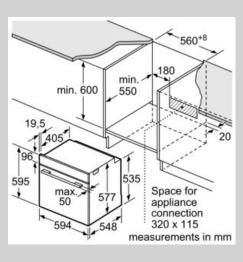


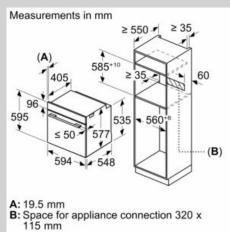
COOKING PASSION SINCE 1877

Dimensioned drawings









If the appliance will be installed underneath a hob, the following worktop thicknesses (including substructure if necessary) must be taken into account.

Hob type	min. worktop thickness	
	fitted	flush
Induction hob	37 mm	38 mm
Full surface Induction hob	47 mm	48 mm
Gas hob	30 mm	38 mm
Electric hob	27 mm	30 mm