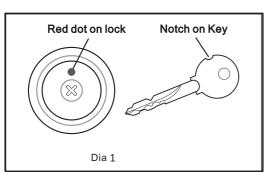
NOTE: This safe is NOT fire proof. NOTE: This safe has no cash rating.



LOCK DIAGRAM



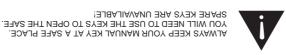
2KU 3067772 Mechanical Steel A5 Safe



UNA NOITARAGO THE OPERATION RECERDING THE OPERATION AND

MAINTENANCE OF THE SAFE COMPLETELY READ AND UNDERSTAND THE MANUAL BEFORE SECURING ITEMS IN THE SAFE SAVE THIS MANUAL FOR FUTURE REFERENCE

ŀ



Always Read the Instruction Manual

	3-20K
SIZE:	31 (W) x 20 (H) x 20 (D) CM
NET WEIGHT:	6.5 KGS
INTERNAL VOLUME:	8.4 LITRE

1 x Instruction book 2 x Manual keys 1 x Internal mat 2 x Rawlbolts

CONTENTS

Always keep the key at a safe place. Secure the safe to wallor floor.

A WARNING!

Always read the

instruction manual

SPARE KEYS ARE UNAVAILABLE

IMPORTANT INFORMATION

SPECIFICATION

Note: Please keep the manual key in a safeplace and secure the safe to a wall or floor.

OPENING THE SAFE WITH KEY

- Align the key notch to the red dot on the lock (dia 1).
- Insert the key and turn it clockwise to pull open the safe. Make sure you lift the door prior to pulling it slightly.

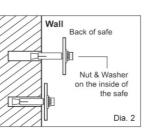
SECURING YOUR SAFE ADVICE: WE STRONGLY RECOMMEND THAT YOU SECURE YOUR SAFE TO A WALL OR FLOOR FOR SECURITY REASONS.

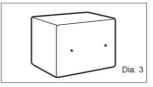
You may wish to secure yoursafe to a fixed part of the house (i.e. stone wall or wooden beam).

This can be achieved by using 2 rawlbolts supplied in the back or base of the safe.

Use the holes in the safe to mark where you need to drill. dosely attach the rawlbolts onto the safe with the nuts and washers provided. Hold the safe over the drilled holes and locate the rawlbolts into these holes (dia 3). Tighten the nuts from the inside of the safe to secure firmly.

Note: The rawlbolts are packed inside the safe





This Product is guaranteed for domestic use only for a period of 12 months against faulty manufacture or materials

Any other use may invalidate the guarantee. This product is not guaranteed for hire purposes. This guarantee does not affect he statutory rights of the consumer.

Note:

These important safeguards and instructions cannot cover all possible conditions and situations that may occur. It must be understood that common sense and caution are factors which cannot be built into any product. These factors must be applied by the person using this product.

Argos Ltd 489-499 Avebury Boulevard, Central Milton Keynes, MK9 2NW

3

2