N 50, Built-in oven, 60 x 60 cm, Stainless steel B3ACE4HN0B



COOKING PASSION SINCE 1877



Δ





Ontional accessories

Z11AB15A0 : Baking tray, non-stick ceramic coated , Z11AU15A0 : , Z11CB10E0 : Baking tray, grey enamelled , Z11CR10X0 : Baking and roasting grid (standard) , Z11CU10E0 : , Z11GT10X3 : Glass roasting dish, 5,4l , Z11TE25X0 : , Z11TF25X0 : , Z11TF36X0 : 3 level telescopic rails, full ext , Z11TI15X0 : Cliprails , Z11TJ25X0 : , Z11TJ35X0 : , Z1352X0 : , Z1913X0 : Baking Stone , Z19DD10X0 : Steam set for ovens

Built-in Slide&Hide® oven with fixed handle - unrestricted access to the oven interior thanks to the fully retracting oven door

- $\sqrt{\mbox{ Hide}^{\mbox{\tiny (B)}}}$ The fully retracting oven door.
- $\sqrt{\mbox{CircoTherm}^{\mbox{\tiny 0}}}$ Smart hot-air solution that lets you bake on up to three levels at once.
- $\sqrt{\,}$ LCD-Display simple, straightforward with large characters for clear reading
- $\sqrt{\ }$ Cliprails Place dishes exactly where you want them in your oven.

Feature:

Technical Data

Color / Material Front : Stainless steel

Construction type: Built-in

Integrated Cleaning system : Catalytic partial, Hydrolytic

Required niche size for installation (HxWxD): 585-595 x 560-568 x

550 mm

Dimensions : 595 x 594 x 548 mm

Dimensions of the packed product (HxWxD) : $670 \times 690 \times 660$ mm

Control Panel Material : Glass Door Material : Glass Net weight : 35.024 kg Usable volume of cavity : 71 l

Cooking method: Bottom heat, Conventional heat, Full width grill,

Hot Air, Hotair gentle, Hot air grilling, Pizza setting

First cavity material : Other Number of interior lights : 1 Approval certificates : CE, VDE

Length of electrical supply cord : 120 $\,$ cm

Interior Lights - cavity 1 : 1 Ease of access : Clip rails Clock function : Alarm, Off, On

Included accessories : $2 \times combination grid$, $1 \times universal pan$

Broil Element Wattages cavity 1 : 2700 W Convection Element Wattages cavity 1 : 1600 W

Energy efficiency rating : A

Energy consumption per cycle conventional (2010/30/EC) : 1.04 $\,$

kWh/cycle

Energy consumption per cycle forced air convection (2010/30/EC) :

0.81 kWh/cycle

Energy efficiency index (2010/30/EC): 95.3 %

Connection rating: 2990 W Fuse protection: 13 A Voltage: 220-240 V Frequency: 60; 50 Hz Plug type: no plug

Color / Material Front : Stainless steel

Energy input : Electric Approval certificates : CE, VDE

Required cutout/niche size for installation (in) : x x Dimensions of the packed product : $26.37 \times 25.98 \times 27.16$

Net weight: 77.000 lbs Gross weight: 82.000 lbs

Length of electrical supply cord: 120 cm

Net weight : 35.024 kg Gross weight : 37.3 kg





Features

Design

- LCD Display (White)
- Elongated designed dials, Retractable control dials, Bevelled oval controls
- Slide&Hide® with fixed handle
- 4 shelf positions
- Bar handle
- Cavity inner surface: enamel grey

Features

- Control panel lock
- Heating up indicator Automatic start
- Interior halogen light

Cleaning

- EcoClean Direct : back panel
- EasyClean
- Full glass inner door

Programmes/functions

- Oven with 7 PC heating methods: CircoTherm[®], Top/bottom heat, Circo-roasting, Full surface grill, CircoTherm[®] intensive, Bottom heat, CircoTherm[®] gentle
- Cooling fan

Accessories

- 1 Clip rail, Stop function
- 1 x universal pan, 2 x combination grid

Performance/technical information

• Energy efficiency rating (acc. EU Nr. 65/2014): A
Energy consumption per cycle in conventional mode: 1.04 kWh
Energy consumption per cycle in fan-forced convection mode:
0.81 kWh

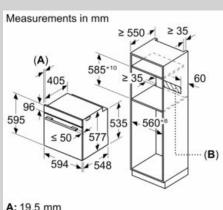
Number of cavities: Main cavity Heat source: electrical Cavity volume: 71 litre

- Total connected load electric: 2.99 KW
- 120 cm Cable length
- Nominal voltage: 220 240 V
- \bullet Appliance dimension (hxwxd): 595 mm x 594 mm x 548 mm
- Niche dimension (hxwxd): 585 mm 595 mm x 560 mm 568 mm x 550 mm
- Please refer to the dimensions provided in the installation manual

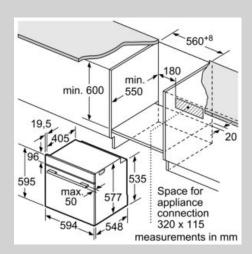


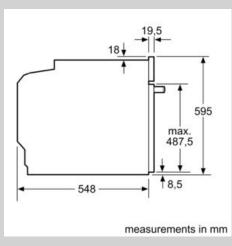
COOKING PASSION SINCE 1877

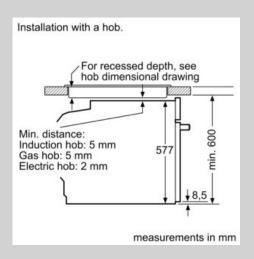
Dimensioned drawings



A: 19.5 mm B: Space for appliance connection 320 x 115 mm







If the appliance will be installed underneath a hob, the following worktop thicknesses (including substructure if necessary) must be taken into account.

Hob type	min. worktop thickness	
	fitted	flush
Induction hob	37 mm	38 mm
Full surface Induction hob	47 mm	48 mm
Gas hob	30 mm	38 mm
Electric hob	27 mm	30 mm