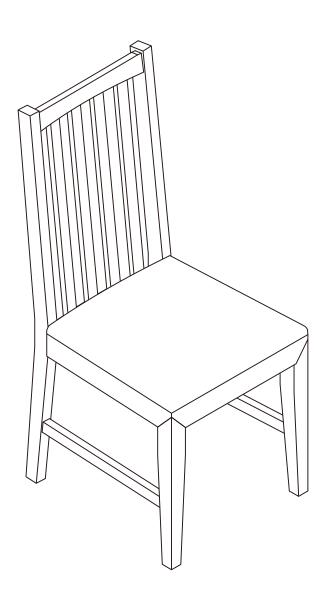
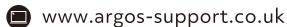
# Rosmond habitat® Oak Formal Dining Chair



### **Spare Parts**



Help@ClickSpares.co.uk

0370 112 1928

# **Customer Support**

0345 640 2020



# Safety and Care Advice

### **Product Details**

Rosmond Pair Oak Formal Dining Chair 9412448

### IMPORTANT, RETAIN FOR FUTURE REFERENCE: READ CAREFULLY.

- Keep children and animals away from the work area, small parts could choke if swallowed.
- Make sure you have enough space to layout the parts before starting.
- •This product has been constructed to be used in the domestic environment only and not for commercial purposes.
- Assemble the item as close to its final position (in the same room) as possible.
- Assemble on a soft level surface to avoid damaging the unit or your floor.



• We do not recommend the use of power drill/drivers for inserting screws

as this could damage the unit. Only use hand screwdrivers.

- Parts of the assembly will be easier with 2 people.
- Dispose of all packaging carefully and responsibly.

### Care and maintenance

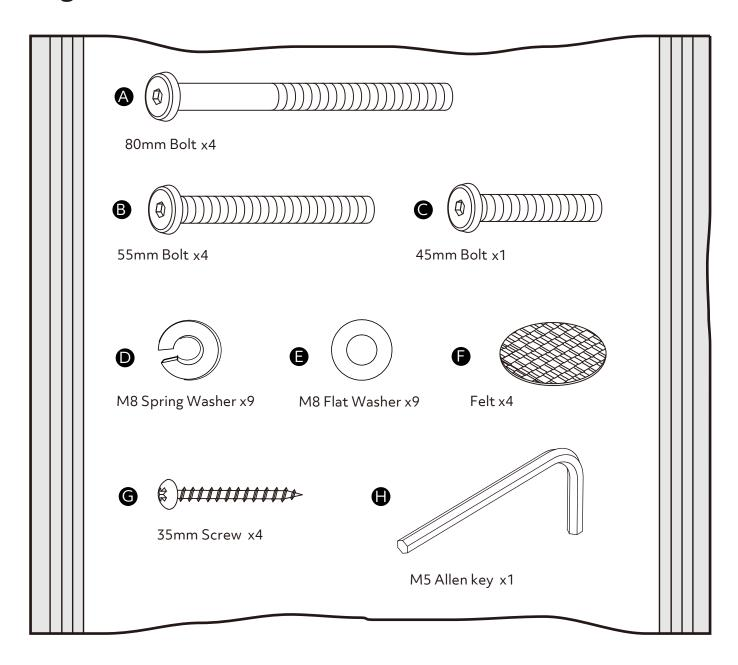
- Only clean using a damp cloth and mild detergent. Do not use abrasive cleaners.
- Use a dry cloth to clean the product, furniture polish is not recommended.
- From time to time check that there are no loose screws, nuts or bolts. If there are please re-tighten.
- This product should not be discarded with household waste. Take to your local authority waste disposal centre.

### **Additional Guidance**

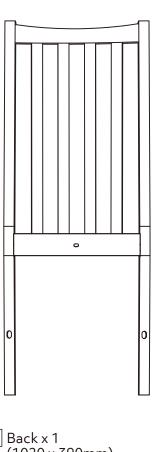
- Assemble all parts and bolts loosely during assembly, only once the product is complete should you fully tighten the bolts.
- Regularly check and ensure that all bolts and fittings are tightend properly.
- Maximum user weight 100kg(refer to EN12520)
- This product is compliant EN12520:2015
- Any additional or replacement parts are obtained from the manufacturer.

# Fittings (Shown to scale)

## Bag 1



# **Panels**





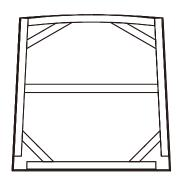


- 1 Back x 1 (1020 x 390mm)
- Left leg x 1 ( 440 x 45mm) 2
- Right leg x 1 ( 440 x 45mm)

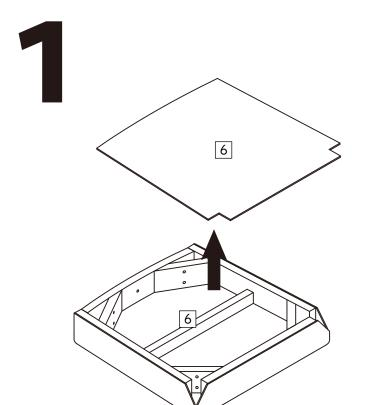


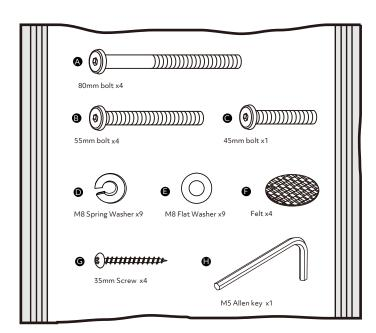


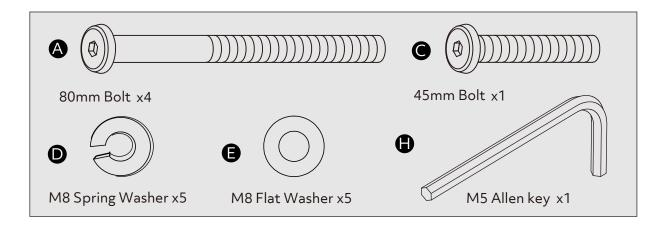
- Left support rail x 1 ( 420 x 30mm) 4
- Left support rail x 1 ( 420 x 30mm)

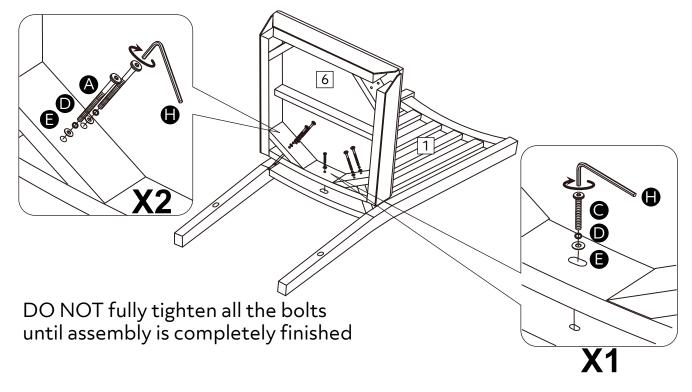


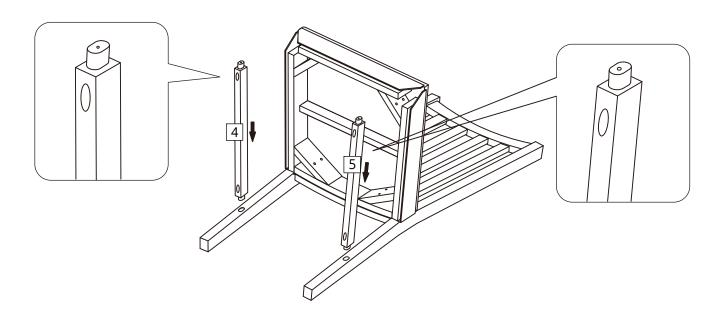
Seat (475 x 440mm)

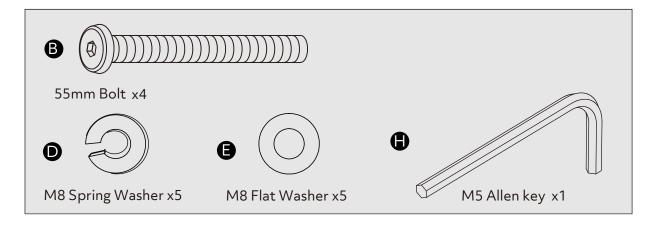


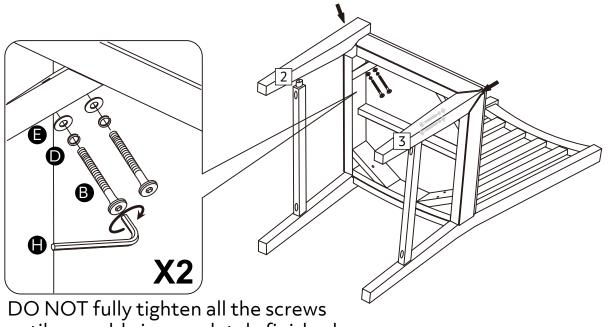








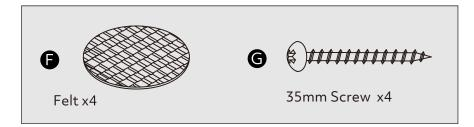


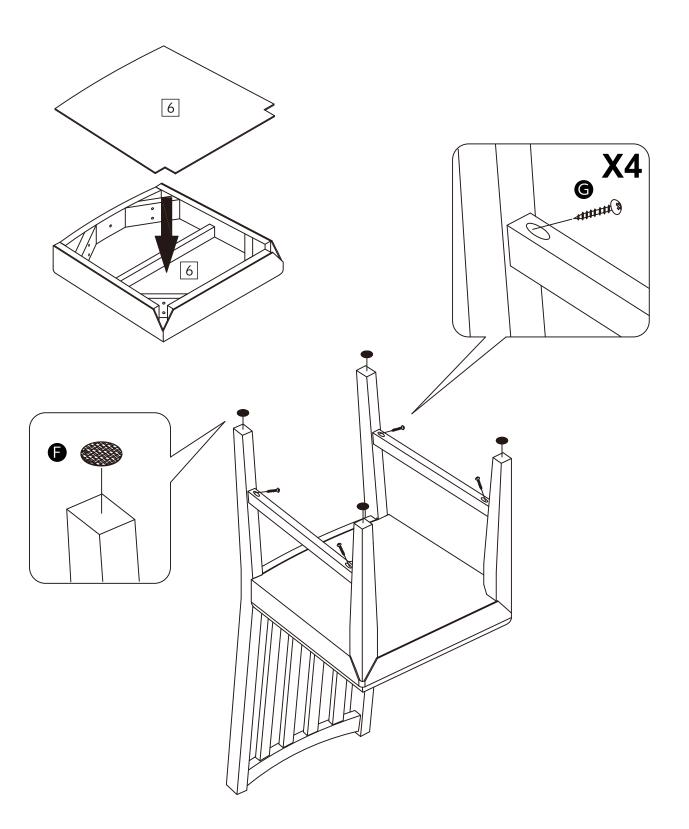


DO NOT fully tighten all the screws until assembly is completely finished









Fully tighten all the screws and bolts to complete assembly



