

Serie | 4, Washer dryer, 7/4 kg WKD28352GB





Optional accessories

WMZ2200 : Floor securing component

• 7/4 kg load capacity: wash 7 kg, dry 4 kg.

Technical Data

A ↑ G Energy Efficiency Class Wash/Dry cycle(Regulation): E Energy Efficiency Class Eco 40-60 programme (Regulation): E Weighted energy consumption in kWh per 100 full Wash/Dry cycles: 266 kWh

Weighted energy consumption in kWh per 100 washing cycles of eco 40-60 programme: 77 kWh

Maximum capacity in kg in a Wash/Dry cycle: 4.0 Maximum capacity in kg in a wash cycle: 7.0

The water consumption of the full wash and dry cycle in liters

per cycle: 68 l

The water consumption of the eco programme in liters per cycle:

41

Duration of the full wash and dry cycle in hours and mins at

rated capacity: 5:30 h

Duration of eco 40-60 programme in hours and mins at rated $% \left(1\right) =\left(1\right) \left(1\right) \left$

capacity: 2:50 h

Spin-drying efficiency class of eco 40-60 programme: B

Construction type: Free-standing

Removable work top: No

Door hinge: Left

Length of electrical supply cord: 220 cm Height of removable worktop: 0 mm

Dimensions of the product: 820 x 595 x 584 mm

Net weight: 81.0 kg Drum volume: 52 l Connection rating: 2300 W Fuse protection: 10 A Voltage: 220-240 V Frequency: 50 Hz

Approval certificates: CE, G-Mark, VDE

Energy consumption (wash and dry of full wash load): 5.60 kWh

Energy consumption (wash only): 1.33 kWh

Water consumption (wash and dry full wash load): 92 I





Serie | 4, Washer dryer, 7/4 kg WKD28352GB

Performance

- Energy Efficiency Class Wash and Dry1: E
- Energy Efficiency Class Washing²: E
- Energy³ / Water⁴ Wash and Dry: 266 kWh / 68 litres
- Energy⁵ / Water⁶ Washing: 77 kWh / 44 litres
- Load capacity Wash and Dry / Washing: 1 4 kg / 1 7 kg
- Programme duration Wash and Dry / Washing: 5:30 h:min / 2:50 h:min
- Spin drying efficiency class: EU19_spin efficiency class: B
- Spin speed**: 600 1355 rpm
- Noise level: 72 dB (A) re 1 pW
- Noise efficiency class: A

Programmes/functions

- Fully electronic control dial for all wash and special programmes
- Special programmes: 30°C, 40°C, rinsing/spinning, fluff clean, Drain / Spin, Handwash/Wool, Wool Programme, Delicates
- Special programme drying: fluff removal cycle
- Timed drying programmes
- Buttons: Start, Spin speed reduction, Change, menu, drying time and 24 hour Ready in Start time delay
- Safeguard monitoring system adjusts load distribution and programme settings to protect clothes

Key features

- Reload facility
- AquaSpa wash system

Additional features

- Display for programme progress indication, time remaining and 24 hours time delay
- Multiple Water Protection
- Foam detection system
- Child lock
- Buzzer to indicate the end of cycle

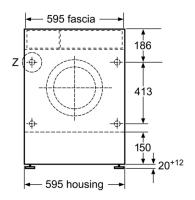
Technical Information

- Fully integrated
- Left hinged door
- Dimensions (H X W X D): 82 x 59.5 x 56 cm
- adjustable base height: 16.5 cm
- adjustable base depth: 6 cm
- ActiveWater Plus: for highly efficient use of water even with smaller loads thanks to automatic load detection.
- $^{\rm 1}$ $^{\rm 2}$ Scale of Energy Efficiency Classes from A to G 3 Energy consumption in kWh per 100 complete cycles (in Eco 40-60 programme)

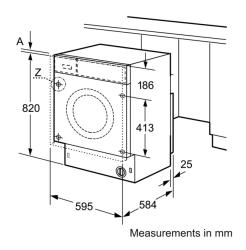
- ⁴ Water consumption in litres per complete cycle (in Eco 40-60 programme)
- 5 Energy consumption in kWh per 100 washing cycles (in Eco 40-60
- programme) ⁶ Weighted water consumption in litres per washing cycle (in Eco 40-60 programme)
- ⁷ Duration of Eco 40-60 programme, Wash and Dry cycle / Wash only cycle
- Values are rounded.



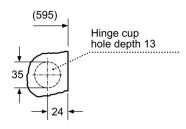
Serie | 4, Washer dryer, 7/4 kg WKD28352GB



Measurements in mm



Z detail



Measurements in mm

