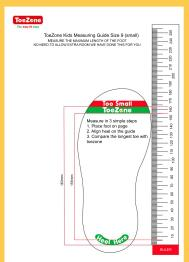
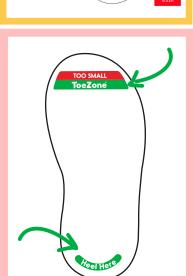
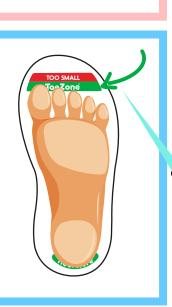


KIDS MEASURING GUIDE

STEP 1







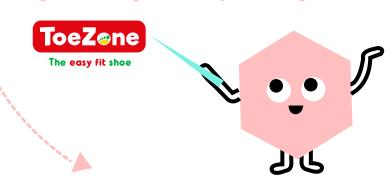
1. Print out the correct size guide

Ensure your printer is set to 100% or 'do not scale', print out the guide and measure.



2. Place the chart on a hard surface.

Align heel on the guide and compare the longest toe with



3. Measure to the longest toe on both feet.

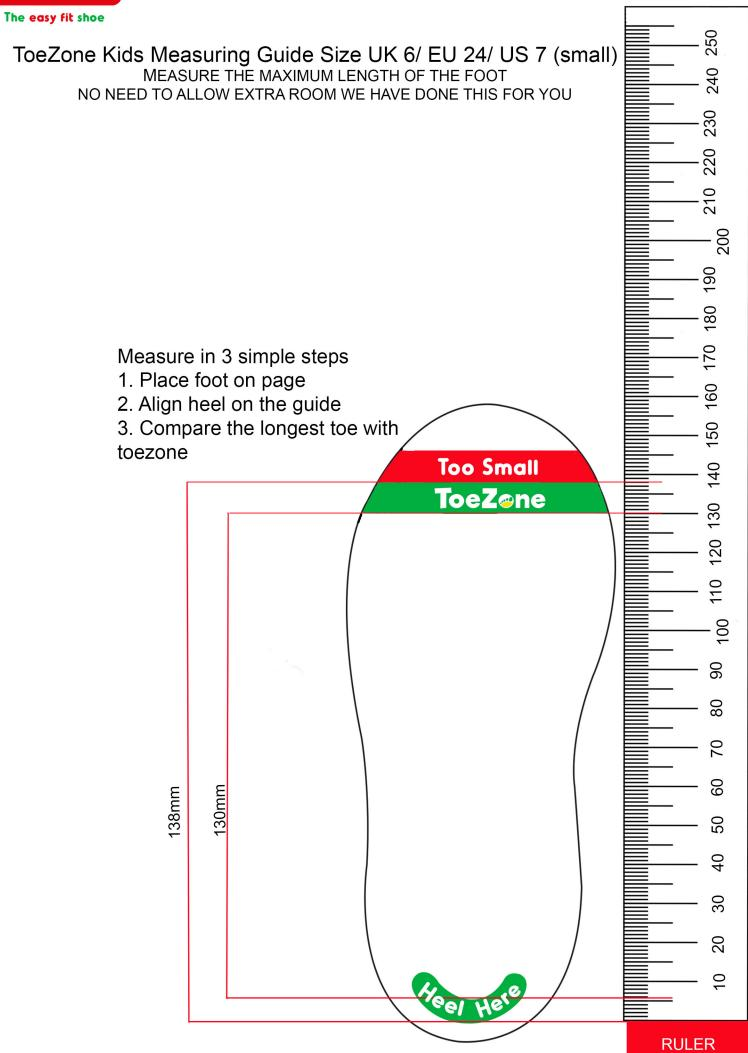


The outline of the guide is not for fitting - only measure the length of the foot.

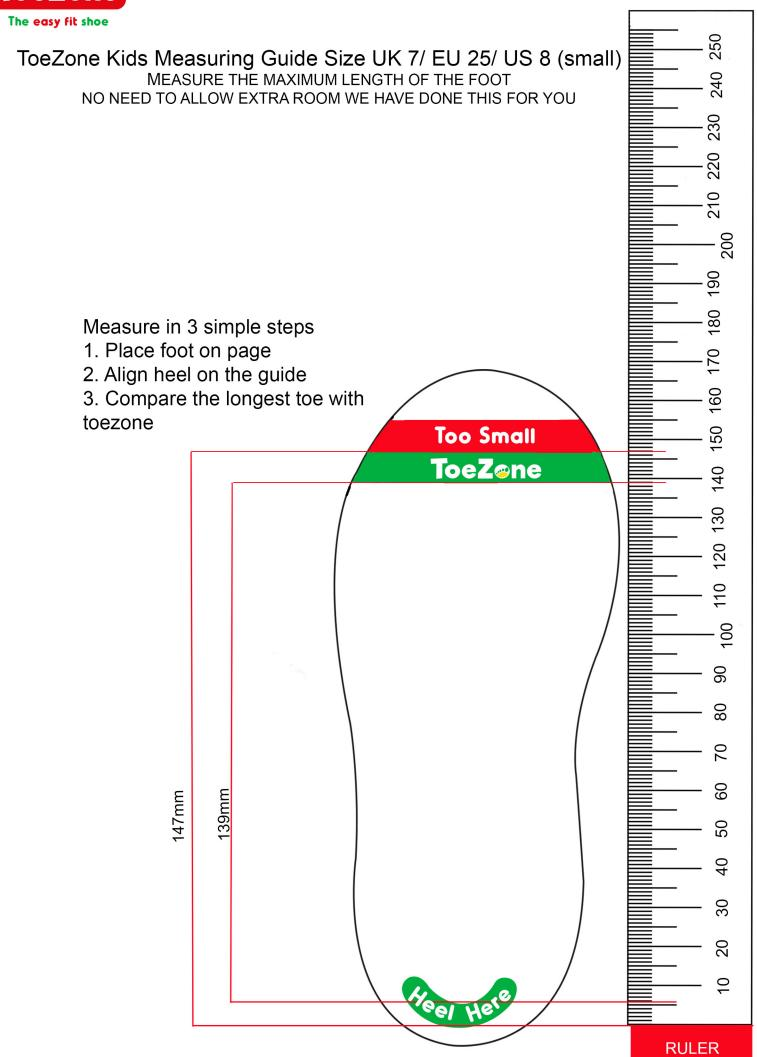
Don't leave any extra room Toezone allows for this, The longest toe should sit within the green toezone area

Try it yourself; it's easy!











The easy fit shoe 250 ToeZone Kids Measuring Guide Size UK 8/EU 26 USA 9 (small) MEASURE THE MAXIMUM LENGTH OF THE FOOT NO NEED TO ALLOW EXTRA ROOM WE HAVE DONE THIS FOR YOU 230 220 210 170 180 190 160 Too Small Toe**Z**øne 150 140 Measure in 3 simple steps 110 120 130 1. Place foot on page 2. Align heel on the guide 3. Compare the longest toe with toezone 90 147mm 80 70 9 50 40 30 20 10

RULER



The easy fit shoe 250 ToeZone Kids Measuring Guide Size UK 9/ EU 27/ US 10 (small) MEASURE THE MAXIMUM LENGTH OF THE FOOT NO NEED TO ALLOW EXTRA ROOM WE HAVE DONE THIS FOR YOU 230 220 210 190 170 180 Too Small 160 Toe**Z**øne 150 Measure in 3 simple steps 140 1. Place foot on page 2. Align heel on the guide 120 130 3. Compare the longest toe with toezone 8 155mm 80 70 9 50 40 30 20 10

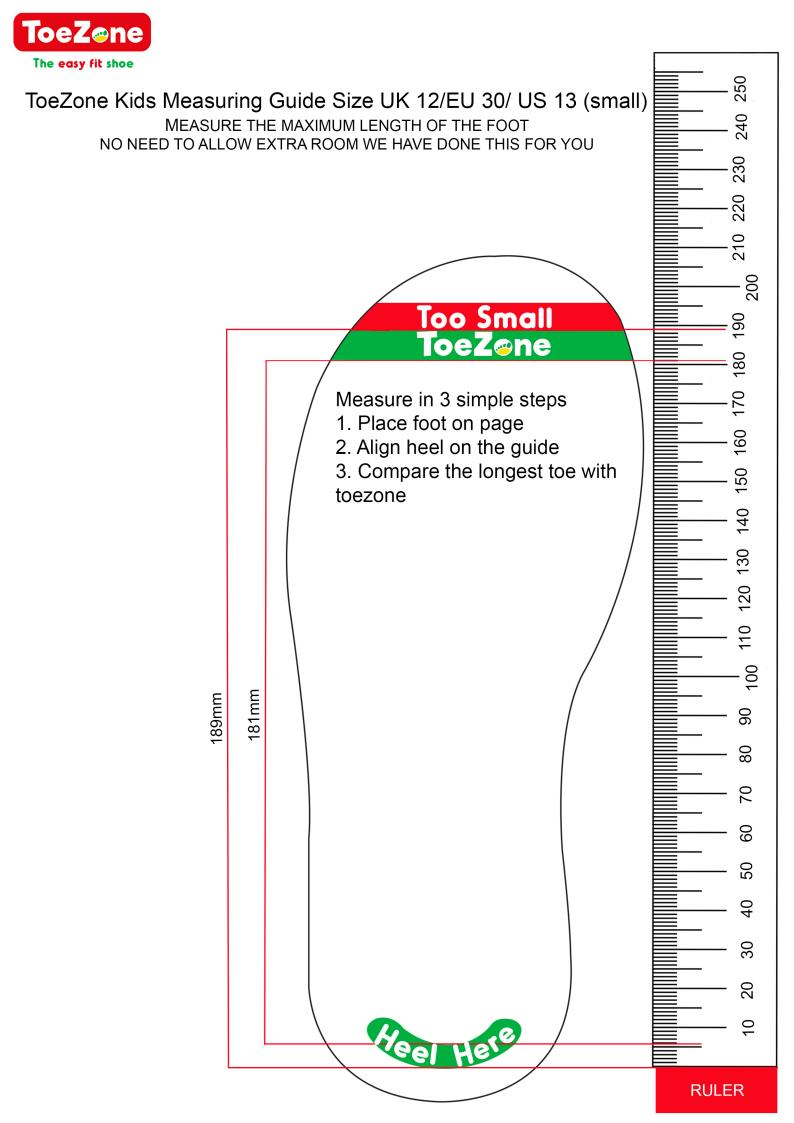
RULER



The easy fit shoe 250 ToeZone Kids Measuring Guide Size UK10/ EU 28/ US 11 (small) MEASURE THE MAXIMUM LENGTH OF THE FOOT NO NEED TO ALLOW EXRA ROOM WE HAVE DONE THIS FOR YOU 230 220 210 190 170 180 Too Small Toezone 160 Measure in 3 simple steps 1. Place foot on page 150 2. Aligan heel on the guide 120 130 140 3. Comapre the longest toe with toezone 8 164mm 80 70 9 50 40 30 20 10 WEEL HER **RULER**



The easy fit shoe 250 ToeZone Kids Measuring Guide Size UK11/EU 29/US 12 (small) MEASURE THE MAXIMUM LENGTH OF THE FOOT NO NEED TO ALLOW EXTRA ROOM WE HAVE DONE THIS FOR YOU 230 220 210 190 Too Small 170 180 ToeZ<u>⊗ne</u> Measure in 3 simple steps 160 1. Place foot on page 150 2. Align heel on the guide 3. Compare the longest toe with 120 130 140 toezone 172mm 8 80 20 9 50 40 30 20 **RULER**



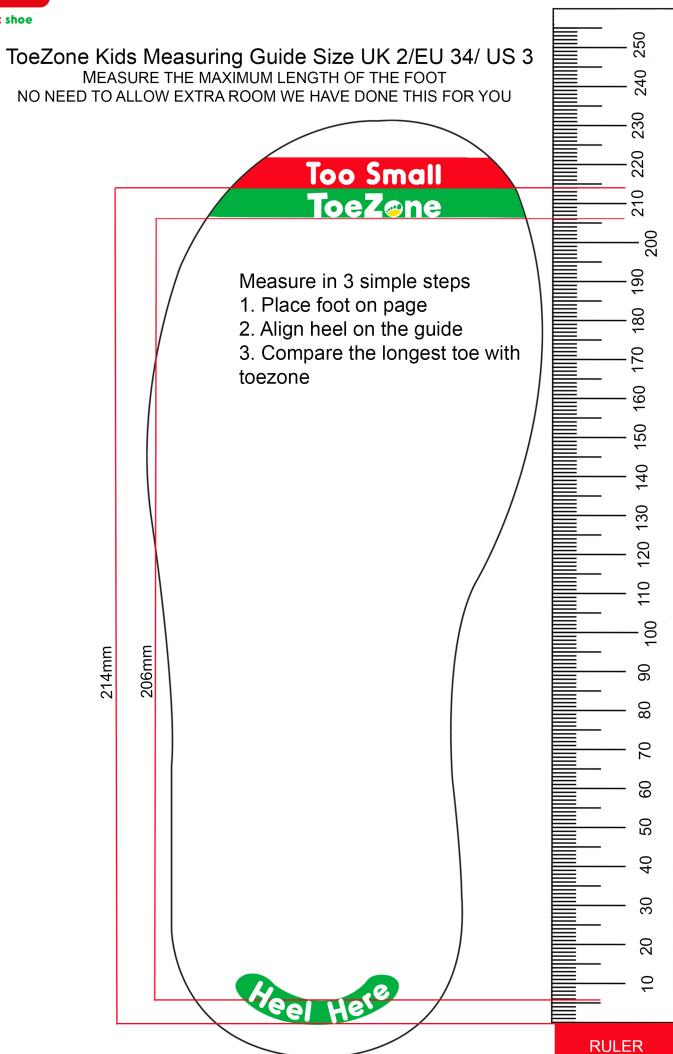



250 ToeZone Kids Measuring Guide Size UK13/EU 32/US 1 (small) MEASURE THE MAXIMUM LENGTH OF THE FOOT NO NEED TO ALLOW EXTRA ROOM WE HAVE DONE THIS FOR YOU 230 220 210 Too Small oeZøne 190 180 Measure in 3 simple steps 1. Place foot on page 2. Align heel on the guide 160 3. Compare the longest toe with toezone 150 140 120 130 189mm 90 80 20 9 50 40 30 20 10 **RULER**



250 ToeZone Kids Measuring Guide Size UK 1/EU 33/USA 2 MEASURE THE MAXIMUM LENGTH OF THE FOOT NO NEED TO ALLOW EXTRA ROOM WE HAVE DONE THIS FOR YOU 230 220 210 Too Small 190 Measure in 3 simple steps 1. Place foot on page 170 180 2. Align heel on the guide 3. Compare the longest toe with toezone 160 150 140 120 130 198mm 206mm 8 80 20 9 50 40 30 20 10 **RULER**







RULER