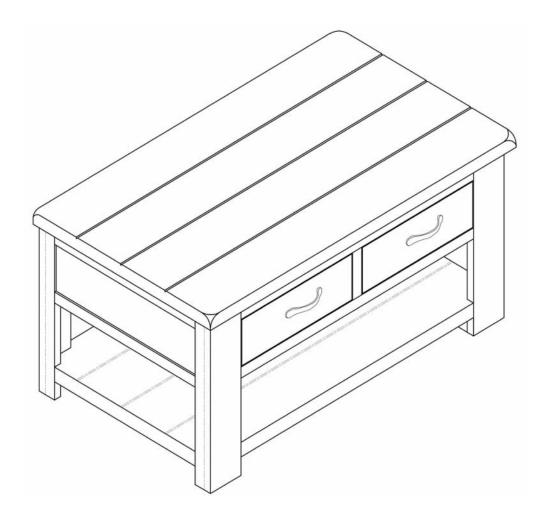
## ARIZONA COFFEE TABLE W/2 DRAWER

### Assembly Instruction - Please keep for future reference

4818377



#### **Dimensions**

Width - 100 cm Depth - 60 cm Height - 50 cm

### Important - Please read these instructions fully before starting assembly

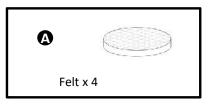
If you need help or have damaged or missing parts, call the Argos = 0345 6400800

Customer Helpline:

# Components - Fittings

#### Please check you have all the fittings listed below

**Note:** The quantities below are the correct amount to complete the assembly. In some cases more fittings may be supplied than are required.



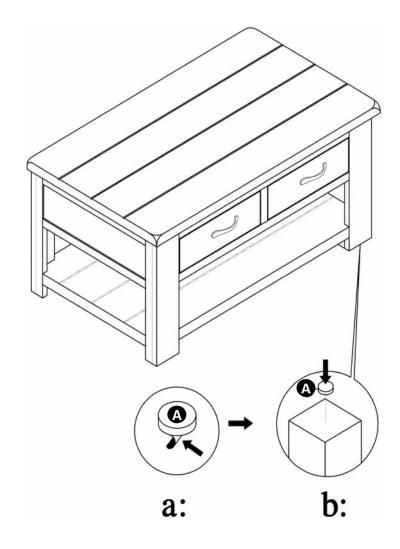
# **Assembly Instructions**

### S tep 1

Attaching Felts

a: Remove the papers on felts **A** as shown.

b: Attach 4 felts **A** onto the bottom of all legs as shown.



If you need help or have damaged or missing parts, call the Argos = 0345 6400800

Customer Helpline: