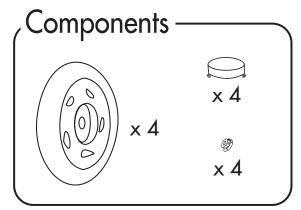
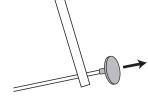
Chad Valley - #00600 Instruction 2009 Front





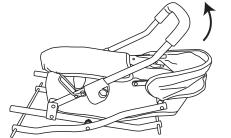
-Assembly Instruction





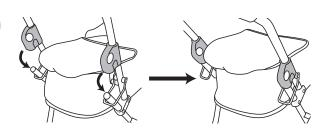
Take away the caps from 4 axles.





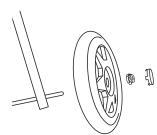
Unfold the pram.





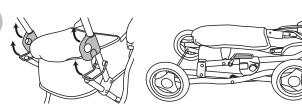
Lock the safety locks on both sides.

04



Put the wheels, the plastic ring and the cover on the axes.

05



Fold the pram by releasing the locks on both sides.

Chad Valley - #00600 Instruction 2009 **Back**

WARNING AND SAFETY INFORMATION

IMPORTANT SAFETY INFORMATION: PLEASE OBSERVE! READ THE FOLLOWING STATEMENTS AND WARNINGS TO AVOID SERIOUS OR FATAL INJURY.

Please keep this instruction for future reference or ordering spare parts.

This product is designed for normal residential use only, and is not intended for commercial use in schools, parks, day care centers,

nurseries, or other public places.

This product is designed for use by children above 3 years old.

Before assembly, read and follow these step by step assembly instructions and warnings thoroughly. Failure to do so could result in

serious injury or property damage. DO NOT attempt to assemble this product without following the instructions carefully.

Only adults should assemble or disassemble this product as it may contain sharp points and small parts. Prior to and during assembly

of this product, keep all components out of children's reach. Small parts pose a choking hazard to children under 3 years.

Adult supervision is required for children of all ages at all times when on or around this product. Never leave children unattended.

DO NOT let children use this product in any manner other than intended.

Parents should periodically check all nuts and bolts to be sure it is secured.

Bolts can loosen and components can become detached and cause injuries.

Discard all packaging properly after unit has been assembled.

Leave all fitting finger tight until assembly is complete, for ease of construction. Then tighten firmly.

This product conforms to EN71.

WARNING

This item is a toy and is not suitable for carrying babies, children or pets.

Assembly and disassembly should be carried out by an adult to prevent the item from collapsing during use.

Please remove all packaging attachments before giving this item to your child.

Keep hands off from movable parts.

Customer Information: Please keep this address for future reference.

Produced for Chad Valley Toys, 489-499 Avebury Boulevard, Central Milton Keynes, MK9 2NW

www.argos.co.uk

